

entro Rollv

# RallyJapan 2020、向け いよいよ道が開かれる!



DMGMORI

6



Ver.1.0

Microsoft



This Rally Guide 1 has no regulatory power, except if referred to specifically in the Supplementary Regulations or Official Notice and therefore should be used as a guide only.

For regulations, please follow 2019 FIA Regional Rally Sporting Regulations, 2019 JAF National Sporting Regulations, Central Rally Aichi / Gifu 2019 Rulebook, and any Official Notice that may be issued.

# Index

8.3 Driving in Japan 18	1	About the Event	
1.2       The Host Cities – Aichi and Gifu       6         1.3       Event Concept       7         2       Contact Details       7         2.1       Permanent Secretariat       8         2.3       Media Relations and Media Accreditation       8         2.4       Organisers       8         2.5       Officers and Officials       9         3       Programme       10         3.1       Schedule Before the Rally       10         3.2       Schedule During the Rally       10         3.2       Schedule During the Rally       11         4       Entry Details       12         4.1       Eligible Cars       12         4.3       Entry Starts / Ends       12         4.4       Where to Make an Entry       12         4.5       Entry Focedure       13         4.6       Entry Focedure       13         4.7       Entry Package       13         4.8       Entry to JSR       13         4.9       Test Run       14         4.10       Accommodation       14         4.11       Payment       14         4.12       Refund Policy       14	1	About the Event	4
1.3       Event Concept       7         2       Contact Details         2.1       Permanent Secretariat       8         2.2       Rally HQ       8         2.3       Media Relations and Media Accreditation       8         2.4       Organisers       8         2.5       Officers and Officials       9         3       Programme       10         3.1       Schedule Before the Rally       10         3.2       Schedule During the Rally       10         3.2       Schedule During the Rally       11         4       Entry Details       12         4.1       Eligible Cars       12         4.3       Entry Starts / Ends       12         4.4       Where to Make an Entry       12         4.5       Entry Focedure       13         4.6       Entry Focedure       13         4.7       Entry Package       13         4.8       Entry to JSR       13         4.9       Test Run       14         4.10       Accommodation       14         4.11       Payment       14         4.12       Refund Policy       14         5.1	1.1	What is Central Rally Aichi / Gifu?	5
2       Contact Details         2.1       Permanent Secretariat       8         2.2       Rally HQ       8         2.3       Media Relations and Media Accreditation       8         2.4       Organisers       8         2.5       Officers and Officials       9         3       Programme       10         3.1       Schedule Before the Rally       10         3.2       Schedule During the Rally       10         3.2       Schedule During the Rally       11         4       Entry Details       12         4.1       Eligible Cars       12         4.2       Conditions and Number of Entrants Accepted       12         4.3       Entry Starts / Ends       12         4.4       Where to Make an Entry       12         4.5       Entry Procedure       13         4.6       Entry Fees       13         4.7       Entry Package       13         4.8       Entry to JSR       13         4.9       Test Run       14         4.10       Accommodation       14         4.11       Payment       14         4.12       Refund Policy       14      <	1.2	The Host Cities – Aichi and Gifu	6
2.1       Permanent Secretariat       8         2.2       Rally HQ       8         2.3       Media Relations and Media Accreditation       8         2.4       Organisers       8         2.5       Officers and Officials       9         3       Programme       10         3.1       Schedule Before the Rally       10         3.2       Schedule During the Rally       11         4       Entry Details       12         4.1       Eligible Cars       12         4.2       Conditions and Number of Entrants Accepted       12         4.3       Entry Details       12         4.4       Where to Make an Entry       12         4.5       Entry Procedure       13         4.6       Entry Pees       13         4.7       Entry Package       13         4.8       Entry to JSR       13         4.9       Test Run       14         4.10       Accommodation       14         4.11       Payment       14         4.12       Refund Policy       14         5.1       Service Park       15         5.2       Service Auxiliary Vehicles       15	1.3	Event Concept	7
2.2       Rally HQ       8         2.3       Media Relations and Media Accreditation       8         2.4       Organisers       8         2.5       Officers and Officials       9         3       Programme       10         3.1       Schedule Before the Rally       10         3.2       Schedule During the Rally       11         4       Entry Details       12         4.1       Eligible Cars       12         4.2       Conditions and Number of Entrants Accepted       12         4.3       Entry Details       12         4.4       Where to Make an Entry       12         4.5       Entry Procedure       13         4.6       Entry Fees       13         4.7       Entry Package       13         4.8       Entry to JSR       13         4.9       Test Run       14         4.10       Accommodation       14         4.11       Payment       14         4.12       Refund Policy       14         5       Service Park       15         5.1       Service Park Location       15         5.2       Service & Auxiliary Vehicles       15	2	Contact Details	
2.3Media Relations and Media Accreditation82.4Organisers82.5Officers and Officials93Programme103.1Schedule Before the Rally103.2Schedule During the Rally114Entry Details124.1Eligible Cars124.2Conditions and Number of Entrants Accepted124.3Entry Starts / Ends124.4Where to Make an Entry124.5Entry Procedure134.6Entry Fees134.7Entry Package134.8Entry to JSR134.9Test Run144.10Accommodation144.11Payment144.12Refund Policy145Service Park155.3Restrictions on Ground Surface155.4Access to the Services Park155.5Retirements and Re-starts155.6Available Services167Fuel / Tyres167.1Fuel / Tyres168Importing Vehicle / Parts and Driving in Japan188.4Insurance18-118.5Traffic Rules Unique to Japan199Helicopters20	2.1	Permanent Secretariat	8
2.4Organisers82.5Officers and Officials93Programme3.1Schedule Before the Rally103.2Schedule During the Rally114Entry Details124.1Eligible Cars124.2Conditions and Number of Entrants Accepted124.3Entry Starts / Ends124.4Where to Make an Entry124.5Entry Procedure134.6Entry Fees134.7Entry Pocedure134.8Entry to JSR134.9Test Run144.10Accomodation144.11Payment144.12Refund Policy145Service Park155.1Service Park Location155.2Service Park Location155.3Restrictions on Ground Surface155.4Access to the Service Park155.5Retirements and Re-starts155.6Available Services166Two-way Radios167Fuel / Tyres168Importing Vehicle / Parts and Driving in Japan188.4Insurance18-18.5Traffic Rules Unique to Japan199Helicopters20	2.2	Rally HQ	8
2.5       Officers and Officials       9         3       Programme         3.1       Schedule Before the Rally       10         3.2       Schedule During the Rally       11         4       Entry Details       12         4.1       Eligible Cars       12         4.2       Conditions and Number of Entrants Accepted       12         4.3       Entry Details       12         4.4       Where to Make an Entry       12         4.5       Entry Procedure       13         4.6       Entry Procedure       13         4.7       Entry Package       13         4.8       Entry to JSR       13         4.9       Test Run       14         4.10       Accommodation       14         4.11       Payment       14         4.12       Refund Policy       14         5.1       Service Park       15         5.2       Service Park       15         5.3       Restrictions on Ground Surface       15         5.4       Access to the Service Park       15         5.5       Retirements and Re-starts       15         5.6       Available Services       16     <	2.3	Media Relations and Media Accreditation	8
3       Programme         3.1       Schedule Before the Rally       10         3.2       Schedule During the Rally       11         4       Entry Details       12         4.1       Eligible Cars       12         4.2       Conditions and Number of Entrants Accepted       12         4.3       Entry Starts / Ends       12         4.4       Where to Make an Entry       12         4.5       Entry Procedure       13         4.6       Entry Fees       13         4.7       Entry Package       13         4.8       Entry to JSR       13         4.9       Test Run       14         4.10       Accommodation       14         4.11       Payment       14         4.12       Refund Policy       14         5       Service Park       15         5.1       Service Park Location       15         5.2       Service Rawkiliary Vehicles       15         5.3       Restrictions on Ground Surface       15         5.4       Access to the Service Park       15         5.5       Retirements and Re-starts       15         5.6       Available Services <td< td=""><td>2.4</td><td>Organisers</td><td>8</td></td<>	2.4	Organisers	8
3.1       Schedule Before the Rally       10         3.2       Schedule During the Rally       11         4       Entry Details       12         4.1       Eligible Cars       12         4.2       Conditions and Number of Entrants Accepted       12         4.3       Entry Starts / Ends       12         4.4       Where to Make an Entry       12         4.5       Entry Procedure       13         4.6       Entry Fees       13         4.7       Entry Procedure       13         4.8       Entry to JSR       13         4.9       Test Run       14         4.10       Accommodation       14         4.11       Payment       14         4.12       Refund Policy       14         5.1       Service Park       15         5.2       Service Park Location       15         5.3       Restrictions on Ground Surface       15         5.4       Access to the Service Park       15         5.5       Retirements and Re-starts       15         5.6       Available Services       16         6       Two-way Radios       16         7       Fuel / Tyres	2.5	Officers and Officials	9
3.2       Schedule During the Rally       11         4       Entry Details       12         4.1       Eligible Cars       12         4.2       Conditions and Number of Entrants Accepted       12         4.3       Entry Starts / Ends       12         4.4       Where to Make an Entry       12         4.5       Entry Procedure       13         4.6       Entry Fees       13         4.7       Entry Package       13         4.8       Entry to JSR       13         4.9       Test Run       14         4.10       Accommodation       14         4.11       Payment       14         4.12       Refund Policy       14         5.1       Service Park       15         5.2       Service Park       15         5.3       Restrictions on Ground Surface       15         5.4       Access to the Service Park       15         5.5       Retirements and Re-starts       15         5.6       Available Services       16         6       Two-way Radios       16         7       Fuel / Tyres       16         7.1       Fuel       16	3	Programme	
4Entry Details4.1Eligible Cars124.2Conditions and Number of Entrants Accepted124.3Entry Starts / Ends124.4Where to Make an Entry124.5Entry Procedure134.6Entry Procedure134.7Entry Package134.8Entry to JSR134.9Test Run144.10Accommodation144.11Payment144.12Refund Policy145Service Park155.1Service Park Location155.2Service Park Location155.3Restrictions on Ground Surface155.4Access to the Service Park155.5Retirements and Re-starts155.6Available Services166Two-way Radios167Fuel / Tyres167.1Fuel / Tyres168.1Japanese Traffic Law / Customs Clearance178.2Regulations on Cars17-18.3Driving in Japan188.4Insurance18-18.5Traffic Rules Unique to Japan199Helicopters20	3.1	Schedule Before the Rally	10
4.1       Eligible Cars       12         4.2       Conditions and Number of Entrants Accepted       12         4.3       Entry Starts / Ends       12         4.4       Where to Make an Entry       12         4.4       Where to Make an Entry       12         4.5       Entry Procedure       13         4.6       Entry Fees       13         4.6       Entry Procedure       13         4.7       Entry Package       13         4.8       Entry to JSR       13         4.9       Test Run       14         4.10       Accommodation       14         4.11       Payment       14         4.12       Refund Policy       14         5.1       Service Park       15         5.2       Service Park Location       15         5.3       Restrictions on Ground Surface       15         5.4       Access to the Service Park       15         5.5       Retirements and Re-starts       15         5.6       Available Services       16         6       Two-way Radios       16         7.1       Fuel / Tyres       16         7.2       Tyres       16	3.2	Schedule During the Rally	11
4.2       Conditions and Number of Entrants Accepted       12         4.3       Entry Starts / Ends       12         4.4       Where to Make an Entry       12         4.5       Entry Procedure       13         4.6       Entry Fees       13         4.7       Entry Procedure       13         4.8       Entry to JSR       13         4.9       Test Run       14         4.10       Accommodation       14         4.11       Payment       14         4.12       Refund Policy       14         5       Service Park       15         5.1       Service Park Location       15         5.2       Service Auxiliary Vehicles       15         5.3       Restrictions on Ground Surface       15         5.4       Access to the Service Park       15         5.5       Retirements and Re-starts       15         5.6       Available Services       16         6       Two-way Radios       16         7.1       Fuel / Tyres       16         7.2       Tyres       16         8.1       Japanese Traffic Law / Customs Clearance       17         8.2       Regulati	4	Entry Details	
4.2       Conditions and Number of Entrants Accepted       12         4.3       Entry Starts / Ends       12         4.4       Where to Make an Entry       12         4.5       Entry Procedure       13         4.6       Entry Fees       13         4.7       Entry Procedure       13         4.8       Entry to JSR       13         4.9       Test Run       14         4.10       Accommodation       14         4.11       Payment       14         4.12       Refund Policy       14         5       Service Park       15         5.1       Service Park Location       15         5.2       Service Auxiliary Vehicles       15         5.3       Restrictions on Ground Surface       15         5.4       Access to the Service Park       15         5.5       Retirements and Re-starts       15         5.6       Available Services       16         6       Two-way Radios       16         7.1       Fuel / Tyres       16         7.2       Tyres       16         8.1       Japanese Traffic Law / Customs Clearance       17         8.2       Regulati	4.1	Eligible Cars	12
4.3       Entry Starts / Ends       12         4.4       Where to Make an Entry       12         4.5       Entry Procedure       13         4.6       Entry Fees       13         4.7       Entry Package       13         4.8       Entry to JSR       13         4.9       Test Run       14         4.10       Accommodation       14         4.11       Payment       14         4.12       Refund Policy       14         5.1       Service Park       15         5.2       Service Park Location       15         5.3       Restrictions on Ground Surface       15         5.4       Access to the Service Park       15         5.5       Retirements and Re-starts       15         5.6       Available Services       16         6       Two-way Radios       16         7.1       Fuel / Tyres       16         7.1       Fuel       16         7.2       Tyres       16         8.1       Japanese Traffic Law / Customs Clearance       17         8.2       Regulations on Cars       17-1         8.3       Driving in Japan       18	4.2	-	12
4.5       Entry Procedure       13         4.6       Entry Fees       13         4.7       Entry Package       13         4.8       Entry to JSR       13         4.9       Test Run       14         4.10       Accommodation       14         4.11       Payment       14         4.12       Refund Policy       14         5       Service Park       15         5.1       Service Park Location       15         5.2       Service & Auxiliary Vehicles       15         5.3       Restrictions on Ground Surface       15         5.4       Access to the Service Park       15         5.5       Retirements and Re-starts       15         5.6       Available Services       16         6       Two-way Radios       16         7       Fuel / Tyres       16         7.1       Fuel       16         7.2       Tyres       16         8       Importing Vehicle / Parts and Driving in Japan       18         8.1       Japanese Traffic Law / Customs Clearance       17         8.2       Regulations on Cars       17-1         8.3       Driving in Japan	4.3		12
4.6       Entry Fees       13         4.7       Entry Package       13         4.8       Entry to JSR       13         4.9       Test Run       14         4.10       Accommodation       14         4.11       Payment       14         4.12       Refund Policy       14         5       Service Park       15         5.1       Service Park Location       15         5.2       Service & Auxiliary Vehicles       15         5.3       Restrictions on Ground Surface       15         5.4       Access to the Service Park       15         5.5       Retirements and Re-starts       15         5.6       Available Services       16         6       Two-way Radios       16         7       Fuel / Tyres       16         7.1       Fuel       16         7.2       Tyres       16         8       Importing Vehicle / Parts and Driving in Japan       18         8.1       Japanese Traffic Law / Customs Clearance       17         8.2       Regulations on Cars       17-1         8.3       Driving in Japan       18         8.4       Insurance <t< td=""><td>4.4</td><td>Where to Make an Entry</td><td>12</td></t<>	4.4	Where to Make an Entry	12
4.7       Entry Package       13         4.8       Entry to JSR       13         4.9       Test Run       14         4.10       Accommodation       14         4.11       Payment       14         4.12       Refund Policy       14         5       Service Park       15         5.1       Service Park Location       15         5.2       Service & Auxiliary Vehicles       15         5.3       Restrictions on Ground Surface       15         5.4       Access to the Service Park       15         5.5       Retirements and Re-starts       15         5.6       Available Services       16         6       Two-way Radios       16         7.1       Fuel / Tyres       16         7.2       Tyres       16         8       Importing Vehicle / Parts and Driving in Japan       18         8.1       Japanese Traffic Law / Customs Clearance       17         8.2       Regulations on Cars       17-1         8.3       Driving in Japan       18         8.4       Insurance       18-1         8.5       Traffic Rules Unique to Japan       19         9       <	4.5	•	13
4.7       Entry Package       13         4.8       Entry to JSR       13         4.9       Test Run       14         4.10       Accommodation       14         4.11       Payment       14         4.12       Refund Policy       14         5       Service Park       15         5.1       Service Park Location       15         5.2       Service & Auxiliary Vehicles       15         5.3       Restrictions on Ground Surface       15         5.4       Access to the Service Park       15         5.5       Retirements and Re-starts       15         5.6       Available Services       16         6       Two-way Radios       16         7.1       Fuel / Tyres       16         7.2       Tyres       16         8       Importing Vehicle / Parts and Driving in Japan       18         8.1       Japanese Traffic Law / Customs Clearance       17         8.2       Regulations on Cars       17-1         8.3       Driving in Japan       18         8.4       Insurance       18-1         8.5       Traffic Rules Unique to Japan       19         9       <	4.6	Entry Fees	13
4.8       Entry to JSR       13         4.9       Test Run       14         4.10       Accommodation       14         4.11       Payment       14         4.12       Refund Policy       14         5       Service Park       14         5.1       Service Park Location       15         5.2       Service & Auxiliary Vehicles       15         5.3       Restrictions on Ground Surface       15         5.4       Access to the Service Park       15         5.5       Retirements and Re-starts       15         5.6       Available Services       16         6       Two-way Radios       16         7.1       Fuel / Tyres       16         7.2       Tyres       16         8       Importing Vehicle / Parts and Driving in Japan       18         8.1       Japanese Traffic Law / Customs Clearance       17         8.2       Regulations on Cars       17-1         8.3       Driving in Japan       18         8.4       Insurance       18-1         8.5       Traffic Rules Unique to Japan       19         9       Helicopters       20	4.7	•	13
4.10Accommodation144.11Payment144.12Refund Policy145Service Park155.1Service Park Location155.2Service & Auxiliary Vehicles155.3Restrictions on Ground Surface155.4Access to the Service Park155.5Retirements and Re-starts155.6Available Services166Two-way Radios167Fuel / Tyres167.1Fuel167.2Tyres168Importing Vehicle / Parts and Driving in Japan188.1Japanese Traffic Law / Customs Clearance178.2Regulations on Cars17-18.3Driving in Japan188.4Insurance18-18.5Traffic Rules Unique to Japan199Helicopters20	4.8		13
4.11Payment144.12Refund Policy145Service Park155.1Service Park Location155.2Service & Auxiliary Vehicles155.3Restrictions on Ground Surface155.4Access to the Service Park155.5Retirements and Re-starts155.6Available Services166Two-way Radios167Fuel / Tyres167.1Fuel / Tyres168Importing Vehicle / Parts and Driving in Japan188.1Japanese Traffic Law / Customs Clearance178.2Regulations on Cars17-18.3Driving in Japan188.4Insurance18-18.5Traffic Rules Unique to Japan199Helicopters20	4.9	Test Run	14
4.12Refund Policy145Service Park5.1Service Park Location155.2Service & Auxiliary Vehicles155.3Restrictions on Ground Surface155.4Access to the Service Park155.5Retirements and Re-starts155.6Available Services166Two-way Radios167Fuel / Tyres167Fuel / Tyres168Importing Vehicle / Parts and Driving in Japan188.1Japanese Traffic Law / Customs Clearance178.2Regulations on Cars17-18.3Driving in Japan188.4Insurance18-18.5Traffic Rules Unique to Japan199Helicopters20	4.10	Accommodation	14
5Service Park5.1Service Park Location155.2Service & Auxiliary Vehicles155.3Restrictions on Ground Surface155.4Access to the Service Park155.5Retirements and Re-starts155.6Available Services166Two-way Radios167Fuel / Tyres167.1Fuel167.2Tyres168Importing Vehicle / Parts and Driving in Japan188.1Japanese Traffic Law / Customs Clearance178.2Regulations on Cars17-18.3Driving in Japan188.4Insurance18-18.5Traffic Rules Unique to Japan199Helicopters20	4.11	Payment	14
5.1Service Park Location155.2Service & Auxiliary Vehicles155.3Restrictions on Ground Surface155.4Access to the Service Park155.5Retirements and Re-starts155.6Available Services166Two-way Radios167Fuel / Tyres167Fuel / Tyres168Importing Vehicle / Parts and Driving in Japan8.1Japanese Traffic Law / Customs Clearance178.2Regulations on Cars17-18.3Driving in Japan188.4Insurance18-18.5Traffic Rules Unique to Japan199Helicopters20	4.12	Refund Policy	14
5.2Service & Auxiliary Vehicles155.3Restrictions on Ground Surface155.4Access to the Service Park155.5Retirements and Re-starts155.6Available Services166Two-way Radios167Fuel / Tyres167.1Fuel / Tyres167.2Tyres168Importing Vehicle / Parts and Driving in Japan178.1Japanese Traffic Law / Customs Clearance178.2Regulations on Cars17-18.3Driving in Japan188.4Insurance18-18.5Traffic Rules Unique to Japan199Helicopters20	5	Service Park	
5.3Restrictions on Ground Surface155.4Access to the Service Park155.5Retirements and Re-starts155.6Available Services166Two-way Radios167Fuel / Tyres167Fuel / Tyres167Fuel / Tyres168Importing Vehicle / Parts and Driving in Japan178.1Japanese Traffic Law / Customs Clearance178.2Regulations on Cars17-18.3Driving in Japan188.4Insurance18-18.5Traffic Rules Unique to Japan199Helicopters20	5.1	Service Park Location	15
5.4Access to the Service Park155.5Retirements and Re-starts155.6Available Services166Two-way Radios167Fuel / Tyres167Fuel / Tyres167.1Fuel167.2Tyres168Importing Vehicle / Parts and Driving in Japan8.1Japanese Traffic Law / Customs Clearance178.2Regulations on Cars17-18.3Driving in Japan188.4Insurance18-18.5Traffic Rules Unique to Japan199Helicopters20	5.2	Service & Auxiliary Vehicles	15
5.5Retirements and Re-starts155.6Available Services166Two-way Radios167Fuel / Tyres167Fuel / Tyres167.1Fuel167.2Tyres168Importing Vehicle / Parts and Driving in Japan8.1Japanese Traffic Law / Customs Clearance178.2Regulations on Cars17-18.3Driving in Japan188.4Insurance18-18.5Traffic Rules Unique to Japan199Helicopters20	5.3	Restrictions on Ground Surface	15
5.6Available Services166Two-way Radios167Fuel / Tyres167.1Fuel167.2Tyres168Importing Vehicle / Parts and Driving in Japan8.1Japanese Traffic Law / Customs Clearance178.2Regulations on Cars17-18.3Driving in Japan188.4Insurance18-18.5Traffic Rules Unique to Japan199Helicopters20	5.4	Access to the Service Park	15
6Two-way Radios167Fuel / Tyres7.1Fuel167.2Tyres168Importing Vehicle / Parts and Driving in Japan8.1Japanese Traffic Law / Customs Clearance178.2Regulations on Cars17-18.3Driving in Japan188.4Insurance18-18.5Traffic Rules Unique to Japan199Helicopters20	5.5	Retirements and Re-starts	15
7Fuel / Tyres7.1Fuel167.2Tyres168Importing Vehicle / Parts and Driving in Japan8.1Japanese Traffic Law / Customs Clearance178.2Regulations on Cars17-18.3Driving in Japan188.4Insurance18-18.5Traffic Rules Unique to Japan199Helicopters20	5.6	Available Services	16
7.1Fuel167.2Tyres168Importing Vehicle / Parts and Driving in Japan8.1Japanese Traffic Law / Customs Clearance178.2Regulations on Cars17-18.3Driving in Japan188.4Insurance18-18.5Traffic Rules Unique to Japan199Helicopters20	6	Two-way Radios	16
7.2Tyres168Importing Vehicle / Parts and Driving in Japan8.1Japanese Traffic Law / Customs Clearance178.2Regulations on Cars17-18.3Driving in Japan188.4Insurance18-18.5Traffic Rules Unique to Japan199Helicopters20	7	Fuel / Tyres	
8Importing Vehicle / Parts and Driving in Japan8.1Japanese Traffic Law / Customs Clearance178.2Regulations on Cars17-18.3Driving in Japan188.4Insurance18-18.5Traffic Rules Unique to Japan199Helicopters20	7.1	Fuel	16
8.1Japanese Traffic Law / Customs Clearance178.2Regulations on Cars17-18.3Driving in Japan188.4Insurance18-18.5Traffic Rules Unique to Japan199Helicopters20	7.2	Tyres	16
8.2Regulations on Cars17-18.3Driving in Japan188.4Insurance18-18.5Traffic Rules Unique to Japan199Helicopters20	8	Importing Vehicle / Parts and Driving in	Japan
8.3Driving in Japan188.4Insurance18-18.5Traffic Rules Unique to Japan199Helicopters20	8.1	Japanese Traffic Law / Customs Clearance	17
8.4Insurance18-18.5Traffic Rules Unique to Japan199Helicopters20	8.2	Regulations on Cars	17-18
8.5Traffic Rules Unique to Japan199Helicopters20	8.3	Driving in Japan	18
9 Helicopters 20	8.4	Insurance	18-19
	8.5	Traffic Rules Unique to Japan	19
10 Hospitality Arrangements 20	9	Helicopters	20
	10	Hospitality Arrangements	20



11	Accommodation Bookings	20
12	Reconnaissance and GPS Tracking	
12.1	Reconnaissance Schedule	21
12.2	Reconnaissance Vehicle	21
12.3	Reconnaissance Tyres	21
12.4	Rules for Crew to Observe	21
12.5	Traffic Controls	21
12.6	GPS Tracking Device	22-23
13	Scrutineering / Sealing, Marking & Advert	ising
13.1	Scrutineering	24-25
13.2	Post Event Scrutineering	25
13.3	Advertising and Rally Plate	25
14	Shakedown	26
15	Start of the Rally	26
16	Finish of the Rally	26
17	PR Activities	
17.1	Press Conference	26
17.2	Opening Ceremony and Photocall	26
17.3	Ceremonial Start	26
17.4	Ceremonial Finish	27
17.5	Podium Ceremony and Post Event Conference	27
18	Media Accreditation	27
19	Credentials and Car Passes	27
19 20		27
	Medical and Safety Service	<b>27</b>
20		
<b>20</b> 20.1	Medical and Safety Service Emergency Numbers	27
<b>20</b> 20.1 20.2	<b>Medical and Safety Service</b> Emergency Numbers Hospitals	27 28
<b>20</b> .1 20.2 20.3 20.4	Medical and Safety Service Emergency Numbers Hospitals Pharmacies Towing Services	27 28 28
20.1 20.2 20.3 20.4 21	Medical and Safety Service Emergency Numbers Hospitals Pharmacies Towing Services List of Facilities	27 28 28 28
<b>20</b> .1 20.2 20.3 20.4	Medical and Safety Service Emergency Numbers Hospitals Pharmacies Towing Services	27 28 28
20.1 20.2 20.3 20.4 21.1	Medical and Safety Service Emergency Numbers Hospitals Pharmacies Towing Services List of Facilities Hotels	27 28 28 28 28 29-30
20 20.1 20.2 20.3 20.4 21.1 21.1 21.2	Medical and Safety ServiceEmergency NumbersHospitalsPharmaciesTowing ServicesList of FacilitiesHotelsOther FacilitiesOther Information	27 28 28 28 28 29-30
20 20.1 20.2 20.3 20.4 21.1 21.1 21.2 22	Medical and Safety ServiceEmergency NumbersHospitalsPharmaciesTowing ServicesList of FacilitiesHotelsOther FacilitiesOther InformationSpecial Stages	27 28 28 28 29-30 30-32
20.1 20.2 20.3 20.4 21 21.1 21.2 22.1	Medical and Safety ServiceEmergency NumbersHospitalsPharmaciesTowing ServicesList of FacilitiesHotelsOther FacilitiesOther Information	27 28 28 28 29-30 30-32 33
20.1 20.2 20.3 20.4 21 21.1 21.2 22.1 22.1 22.2	Medical and Safety ServiceEmergency NumbersHospitalsPharmaciesTowing ServicesList of FacilitiesHotelsOther FacilitiesOther InformationSpecial StagesHospitality Lounge	27 28 28 28 29-30 30-32 33 33
20.1 20.2 20.3 20.4 21 21.1 21.2 22.1 22.1 22.2	Medical and Safety ServiceEmergency NumbersHospitalsPharmaciesTowing ServicesList of FacilitiesHotelsOther FacilitiesOther InformationSpecial StagesHospitality LoungeSponsorship and Stand Booking Enquiries	27 28 28 28 29-30 30-32 33 33
20 20.1 20.2 20.3 20.4 21.1 21.2 22.1 22.1 22.2 22.3	Medical and Safety ServiceEmergency NumbersHospitalsPharmaciesTowing ServicesList of FacilitiesHotelsOther FacilitiesOther InformationSpecial StagesHospitality LoungeSponsorship and Stand Booking EnquiriesAppendix	27 28 28 28 29-30 30-32 33 33 33 33
20.1 20.2 20.3 20.4 21.1 21.2 22.1 22.1 22.2 22.3	Medical and Safety Service         Emergency Numbers         Hospitals         Pharmacies         Towing Services         List of Facilities         Hotels         Other Facilities         Other Information         Special Stages         Hospitality Lounge         Sponsorship and Stand Booking Enquiries         Appendix         Itinerary	27 28 28 28 29-30 30-32 33 33 33 33 33 33
20.1 20.2 20.3 20.4 21.1 21.1 21.2 22.1 22.2 22.3 1 2	Medical and Safety ServiceEmergency NumbersHospitalsPharmaciesTowing ServicesList of FacilitiesHotelsOther FacilitiesOther InformationSpecial StagesHospitality LoungeSponsorship and Stand Booking EnquiriesAppendixItineraryReconnaissance Schedule	27 28 28 28 29-30 30-32 33 33 33 33 33 33 33
20.1 20.2 20.3 20.4 21.1 21.1 21.2 22.1 22.2 22.3 1 2 2.3	Medical and Safety Service         Emergency Numbers         Hospitals         Pharmacies         Towing Services         List of Facilities         Hotels         Other Facilities         Other Information         Special Stages         Hospitality Lounge         Sponsorship and Stand Booking Enquiries         Appendix         Itinerary         Reconnaissance Schedule         Competitors Relations Officer (CRO)	27 28 28 28 29-30 30-32 33 33 33 33 33 33 33 33 33 33 33 33 3
20 20.1 20.2 20.3 20.4 21.1 21.2 22.1 22.2 22.3 1 2 3 4	Medical and Safety ServiceEmergency NumbersHospitalsPharmaciesTowing ServicesList of FacilitiesHotelsOther FacilitiesOther InformationSpecial StagesHospitality LoungeSponsorship and Stand Booking EnquiriesAppendixItineraryReconnaissance ScheduleCompetitors Relations Officer (CRO)Competition Numbers and Advertising	27 28 28 28 29-30 30-32 33 33 33 33 33 33 33 33 33 33 33 33 3
20.1 20.2 20.3 20.4 21.1 21.2 22.1 22.2 22.3 1 2.2 22.3 1 2 2 3 4 5	Medical and Safety ServiceEmergency NumbersHospitalsPharmaciesTowing ServicesList of FacilitiesHotelsOther FacilitiesOther FacilitiesSpecial StagesHospitality LoungeSponsorship and Stand Booking EnquiriesAppendixItineraryReconnaissance ScheduleCompetitors Relations Officer (CRO)Competition Numbers and AdvertisingSafety Equipment	27 28 28 28 29-30 30-32 33 33 33 33 33 33 33 33 33 33 33 33 3

Entry Booklet / Application Forms

\_

42-49

# About the Event



Name of the Event	Central Rally Aichi / Gifu 2019
Visa Numbers	FIA VISA No. 1.00043360 JAF VISA No. —
Dates	7 - 10 November 2019
Type of Competition	Special Stage Rally
Surface	Tarmac
Number of SS / Distance	140 kilometres with 14 Special Stages
Promoter	Rally Japan Management Office (c/o SAN's Inc.)
Organisers	JAF authorized clubs: Mazda Sports Car Club (MSCC) and Toyota Motorsports Club (TMSC) JAF members:

NPO MOSCO and SAN's Inc.

Aichi Prefecture, Okazaki City and Ena City

Co-Hosts (TBC)



In aspirations of the return of Rally Japan to the FIA World Rally Championship (WRC), WRC Japan Round Bid Committee was formed around SAN's Inc. in January 2018. Since then, we have been exerting every effort for successful bid to host Rally Japan in 2020. Rally Japan will take place in a mountainous area extending across two prefectures in the Chubu region, Aichi and Gifu, with the Expo Park (a.k.a. Morikoro Park) in Nagakute City, Aichi to be the key rally venue.

With Rally Japan, if all goes well, now roughly a year away, we will be having a test rally event "Central Rally Aichi / Gifu 2019" in November using planned route and facilities. This attempt is not only a vital opportunity to train all rally officials, but is an effective promotional activity to get more people interested in Rally Japan.

Central Rally Aichi / Gifu 2019 is a non-championship tarmac rally streaking through the intermontane area in Mikawa (north-eastern Aichi) and the Tono area (south-eastern Gifu) - the heart of nature's bounty featuring the Expo Park as the centre of the rally. The area is where the ever-popular Shinshiro Rally takes place annually exciting huge spectators to fever pitch. We are confident in showing you the world-class performance in the area where rally is deeply entrenched in.

Central Rally Aichi / Gifu 2019 sure is the event to give you a taste of Rally Japan.

Rally Japan Management Office



With a view to Rally Japan returning to the WRC after a 10-year absence, we have appointed Aichi and Gifu as the host cities for many good reasons. Firstly, the Chubu region is one of Japan's leading industrial areas and it actually is the capital of the automotive industry. The WRC participant Toyota Motor Corporation has its headquarters in Toyota City, Aichi, which turned the surrounding area into a major manufacturing centre with many SMEs from the supporting industries. Just looking at the regional features, you will understand that the area is the right venue for the WRC packed with advanced automotive technologies.

On top of this, Aichi and Gifu are the cities that have been hosting two signature rally competitions. One is Shinshiro Rally (Shinshiro City, Aichi) where more than 50,000 spectators constantly flock to, and the other is L1 Rally (Ena City, Glfu) opens to women drivers only. The Aichi / Gifu area is imbued with the rally culture having a lot of enthusiastic fans.

The host cities, meanwhile, have much to offer to tourists. The rally gateway Nagoya is well known for many heritage attractions including Nagoya Castle and Atsuta-Jingu Shrine; the east side of the area has plentiful historical interest such as ancient battlefields, post towns and castles; and some very Japanese rustic landscape as typified by rice terraces and tree-lined roads can be spellbinders. Rally Japan, to be held in the area with these rich tourism resources, must entice both domestic and overseas fans into the event.

More importantly, Rally Japan will be centred around the Expo Park (a.k.a. Morikoro Park) which is particularly advantageous. Located in a forested area in Nagakute, it was the venue for the Expo 2005 – the environmental expo themed on "Nature's Wisdom". As the Service Park, Rally HQ, Rally Park (exhibition area) as well as the SSS on a cycling road can be aggregated in one place, the Morikoro Park is a perfect venue as if it was made for the WRC. The all-in-one rally venue like this is rarely seen elsewhere.

We have been receiving powerful support for the bid campaign from Aichi, Gifu, the local governments and the neighbourhood residents. The Governor of Aichi, Mr. Hideaki Ohmura, and the Governor of Gifu, Mr. Hajime Furuta, give us a tremendous boost to host Rally Japan as well as Central Rally Aichi / Gifu 2019 to further its bid for inclusion in the 2020 WRC calendar.

Central Rally Aichi / Gifu 2019 is the event in which the organisers, promoters and local governments all join forces to create an exciting opportunity. It should satisfy the expectations of all the rally fans.







Central Rally Aichi / Gifu 2019 is a test event to serve as the run-up to the FIA World Rally Championship "Rally Japan" 2020. This is primarily intended as a dry run to check the planned route, facilities, medical and rescue framework. While at the same time we will be inviting some works teams currently at the forefront of the WRC to take part in this event, and consequently the genuine WR cars will give spectacular performances to many fans visiting Central Rally Aichi / Gifu 2019 as the Rally Japan's pre event. Thus, this is the training event for the promoter/organisers and, at the same time, a warm-up rally for the fans.

To get practical experience for running the WRC in 2020, the Expo Park (Morikoro Park) will be identified as the main venue of Central Rally Aichi / Gifu 2019 where Super Special Stages will take place. On top of this, with the cooperation of Okazaki City, we will undertake to have another SSSs in the Okazaki Central Park where Okazaki City hosts "Okazaki Kurumatsuri (car festival)" on the same day. We are trying to work out a programme for as many fans as possible to fully enjoy the rally throughout the weekend.

Starting from the Expo Park, the Special Stages take place in Aichi and eastern Gifu. The rally gets underway on Saturday in Nukada (eastern Aichi) and forest roads around Mikawako (Lake Mikawa), where the Shinshiro Rally is held, followed by a Super SS as a Gallery Stage at around noon in the Okazaki Central Park. The Day 2 starts in Akechi (Gifu), Inabu and Shitara (Aichi), and eventually the rally heads for the cycling road in the Morikoro Park to have another Super SS (Gallery Stage) at around noon.

The Special Stages are mostly brand-new courses that have never been used in past rally competitions. For this reason, the test rally should be of great significance for teams and drivers who are now considering to take part in Rally Japan 2020. Central Rally Aichi / Gifu 2019 is obviously a good opportunity for the WRC manufacturers who already have determined to participate in the competition. At the same time, we expect a lot of reconnaissance-only participants from overseas as well.



### 2.1 Permanent Secretariat

#### Rally Japan Management Office (c/o SAN's Inc.)

Shinjuku Eastside Square 7/F, 6-27-30 Shinjuku, Shinjuku-ku, Tokyo 160-8469 Phone: 03 6897 4823 Fax: 03 6897 4840 E-mail: info@rally-japan.jp www.rally-japan.jp

# 2.2 Rally HQ

#### Multipurpose Room 2, Global Centre, Expo Park (Morikoro Park)

1533-1 Otsu, Ibaragabasama, Nagakute, Aichi 480-1342 www.aichi-koen.com/moricoro/

#### 2.3 Media Relations and Media Accreditation

#### Rally Japan Media Relations Office (c/o SAN's Inc.)

Shinjuku Eastside Square 7/F, 6-27-30 Shinjuku, Shinjuku-ku, Tokyo 160-8469 Phone: 03 6897 4823 Fax: 03 6897 4840 E-mail: media@rally-japan.jp www.rally-japan.jp

Members of the press wishing to cover "Central Rally Aichi / Gifu 2019" are asked to pre-register online. Visit Rally Japan website "MEDIA" page between 15 Oct and 31 Oct to apply for media accreditation.

# 2.4 Organisers

#### Mazda Sports Car Club (MSCC)

c/o Kojima Aluminium, 6-24-9 Shimouma, Setagaya Tokyo 154-0002 Phone: 03 3414 0176 Fax: 03 3414 0472 www.mazdasportscarclub.jp

#### Toyota Motorsports Club (TMSC)

Toyota Kudan Building B1, 2-3-18 Kudanminami, Chiyoda Tokyo 102-0074 Phone: 03 3221 9950 Fax: 03 3221 9924 http://toyota-motorsports-club.jp

#### NPO MOSCO

96-5 Imai, Tsumagoi, Agatsuma Dist. Gunma 377-1521 Phone: 0277 20 4633 Fax: 0278 66 1000 www.n-mosco.com

#### SAN's Inc.

Shinjuku Eastside Square 7/F, 6-27-30 Shinjuku, Shinjuku-ku, Tokyo 160-8469 Phone: 03 6897 4823 Fax: 03 6897 4840 www.sans-inc.net



#### **Chairpersons and Advisors**

Honourary Chairpersons Honourary Advisor Hideaki OHMURA (Governor of Aichi Prefecture) Keiji FURUYA (member of the House of Representatives)

#### **Organising Committee**

Chairperson Members Masaharu SAKAI (SAN's) Toshinori NISHII (MSCC) Akira ENDO (MSCC) Masanori SEKIYA (TMSC) Nobuhide TACHI (TMSC) Koji TAKAHASHI (SAN's) Haruo TAKAKUWA (MOSCO)

#### **Stewards of the Meeting**

Chief Steward Stewards Indradjit SARDJONO (IDN) Sadaaki SHICHITA Takahisa OGUCHI

#### **Senior Officials**

Clerk of the Course Deputy Clerk of the Course

Assistant Clerk of the Course, Route Assistant Clerk of the Course, Results Chief Technical Officer Secretary General Secretariat

Media Officer, National Media Officer, International Medical Director Chief Medical Officer Medical Officers

Service Park Coordinator Regroup Coordinator Competitors Relations Officer

Sadatoshi ANDO (COC) Kunio ICHIKAWA (DCOC) Dmitry KRIVTSOV (DCOC) Shigeyuki GOTO Naoki KUROSAKI Hajime HOSHINO **Mikio HORIGUCHI** Koji TAKAHASHI (SAN's) Yoshiyuki SUNAGA (SAN's) Hiroki KOBAYASHI (SAN's) Masakazu NAGANO (SAN's) TBA **Hiroshi TAKAHASHI** Yasushi AOYAMA (acute care physician) Takanori KAMITANI (surgeon) Hitoshi ATOMI (surgeon) Jun'ichi FUKUI (SAN's) **Hiroyasu SONODA** Naoto MARUYAMA



# 3.1 Schedule Before the Rally (TBC)

Friday 30 A	ugust	
09:00	Publication of Supplementary Regulations	Website (5 months prior to the event)
Friday 20 S	eptember	
09:00	Opening Date of Entries	Permanent Secretariat
09:00	Opening Date of Media Registrations	Permanent Secretariat
Wednesda	y 10 October	
09:00	Publication of Rally Guide 2	Website (3 weeks prior to the event)
Monday 21	October	
21:00	Closing Date for Entries	Permanent Secretariat
21:00	Closing Date for Media Registrations	Permanent Secretariat
Monday 28	3 October	
21:00	Publication of Approved Entry List	Website
Friday 1 No	vember	
09:00	Issuing of the Road Book and Route Map	Permanent Secretariat





# 3.2 Schedule During the Rally (TBC)

09:00	Opening of Rally Headquarter (HQ)	Rally HQ, Morikoro Park
10:00 - 15:00	Test Run	Ishino Circuit
12:00	Opening of Official Notice Board	Rally HQ Entrance
19:30	Closing of Rally HQ	Rally HQ, Morikoro Park
Thursday 7 Nov	/ember	
08:30	Opening of Rally HQ	Rally HQ, Morikoro Park
10:00 - 12:00	Reconnaissance #1 Registrations	Rally HQ
13:00 – 17:00	Reconnaissance #1	
15:00 – 19:00	Administrative Checks 1, Collection of Road Book & Rally Plate	Rally HQ
15:00 – 19:00	Media Accreditation 1	Media Centre
17:00 –	Opening of Service Park	Service Park, Morikoro Park
19:30	Closing of Rally HQ	Rally HQ, Morikoro Park
Friday 8 Novem	hber	
04:00	Opening of Rally HQ	Rally HQ
04:00	Reconnaissance #2 Registrations	Rally HQ
04:30 - 06:00	Administrative Checks 2, Collection of Road Book & Rally Plate	Rally HQ
05:00 – 15:30	Reconnaissance #2	
07:00 – 11:00	Registrations of Service	Rally HQ
10:00 – 16:00	Scrutineering	Scrutineering Garage, Expo Park
13:00 – 14:00	Media Accreditation 2	Media Centre
14:00 –	Media Briefing	Media Centre
16:00 – 17:00	Shakedown (for those appointed by the organiser)	Reverse Short, Expo Park
16:30 –	Stewards' Meeting	Stewards Office
16:45	Publication of Start List	Official Notice Board · Website
17:00 –	Media Conference	Media Centre (TBC
17:30 –	Opening Ceremony & Photocall	Morikoro Park (TBC
18:00 –	Ceremonial Start	Morikoro Park (TBC
20:00	Closing of Rally HQ	Rally HQ, Morikoro Park
Saturday 9 Nov	ember	
05:30	Opening of Rally HQ	Rally HQ, Morikoro Park
06:30 –	Start of LEG1	TC0, Morikoro Park
17:27 – (твс)	End of LEG1 (Parc Fermé)	Parc Fermé, Morikoro Park
20:30	Deadline for Re-start Applications	Rally HQ
20:30 (TBC)	Publication of Start List for LEG2	Official Notice Board · Website
21:00	Closing of Rally HQ	Rally HQ, Morikoro Park
Sunday 10 Nov	ember	
06:00	Opening of Rally HQ	Rally HQ
07:00 -	Start of LEG2	Parc Fermé, Morikoro Park
16:13 – (TBC)	Podium Ceremony	Rally Park, Morikoro Park (TBC
16:30 – (TBC)	Final Scrutineering	Scrutineering Garage, Expo Park
17:30 (TBC)	Publication of Provisional Final Classification	Official Notice Board · Website
18:00 (TBC)	Publication of Final Classification	Official Notice Board · Website
18:00 (TBC)	Prize Giving, Post Event Media Conference	Morikoro Park
19:00	Closing of Rally HQ	Rally HQ, Morikoro Park



# 4.1 Eligible Cars

#### 4.1.1 International

Cars eligible to enter this class are those comforming to the 2019 FIA Regional Rally Sporting Regulations, Art. 4; and the 2019 FIA Regional Rally Sporting Regulations V4 (APRC), Art. 4 (incl. those eligible national/regional cars). Classes of cars will be shown on the 2019 FIA Regional Rally Sporting Regulations, Art. 4.

Classification: RC2, RGT, RC3, RC4 and RC5

**4.1.2 Japan Super Rally Series (JSR)** \*non-championship event (not included in the season points) 4WD Class: Cars complying with 2019 FIA Regional Rally Sporting Regulations, Art. 4; or JSR 2WD Class: Cars complying with 2019 FIA Regional Rally Sporting Regulations, Art. 4; or JSR Classification: Overall and 2WD

#### 4.1.3 National

Cars eligible to enter this class are R, RJ, RPN and AE comforming to the 2019 JAF National Sporting Regulations, Volume 2 "Regulations on Rally Cars". Classes of cars are different from those of JRC. Details will be shown on the Supplementary Regulations.

Class 1	4WD R and RJ cars over 2501cc
Class 2	2WD R and RJ cars over 2501cc
Class 3	R, RJ and RPN cars up to 2500cc
Class 4	R, RJ and RPN cars up to 1600cc
Class 5	RPN cars up to 1600cc (AT only) and all AE cars

# 4.2 Conditions and Number of Entrants Accepted

All drivers and co-drivers of foreign nationals are required to have a valid international competition licence. Any licence holder whose licence has been issued outside Japan must obtain an authorisation from their ASN or an ASN's approval seal (stamp) on their entry form.

The maximum number of entrants will be 90. If more than 90 entries are received the organiser reserves the right to decide which entries will be accepted.

# 4.3 Entry Starts / Ends

Entries must be made between 20 September at 9:00 JST (GMT+9) and 21 October at 21:00 JST.

#### 4.4 Where to Make an Entry

Rally Japan Management Office (c/o SAN's Inc.) Phone: 03 6897 4823 Fax: 03 6897 4840 E-mail: entry@rally-japan.jp www.rally-japan.jp

# 4 Entry Details



# 4.5 Entry Procedure

Those wishing to take part in Central Rally Aichi/Gifu 2019 must register by completing the following forms and submit to Rally Japan Management Office before the closing date for entries. Registrations can be accepted via FAX or email only. No postal mail accepted.

Your signature required on the original copy of your entry form to be submitted at Administrative Checks.

The entry will only be accepted if accompanied by the following documents.

- A set of entry forms
- Promotional information
- Entry booklet / a set of application forms (incl. test run application)
- · Application form for on-board camera
- Photocopy of the vehicle inspection certificate (those registered in Japan)
- A Carnet de Passages en Douane from the ASN of which the vehicle is registered in (those temporarily imported to Japan)
- Photocopy of the automobile insurance policy valid for the rally competition or rally insurance application
- Image data of driver, co-driver and vehicle to take part in
- Participant agreement (must provide onsite at Administrative Checks)

#### 4.6 Entry Fees (tax not included)

All entrants	210,000 JPY per car
Special rate for early registrants*	180,000 JPY per car

The fee above includes "4.7 Entry Packages (below)" and not accommodation and meal. \* Special rate is applicable to those who completed the entry procedure before 30 September.

#### 4.7 Entry Package

Below are included in an Entry Package:

Reconnaissance Participation Fee	yes	Guest Pass	2
Rally Participation Fee	yes	Hospitality Lounge Pass	2
Road Book	2	Service Vehicle Pass	2
Official Programme	4	Team Vehicle Parking Permit	2
Entrant Pass	2	Service Park Space at Expo Park	5m×10m
Service Crew Pass	5	Please contact the organiser for additional orders	

Please contact the organiser for additional orders.

# 4.8 Entry to JSR (Japan Super Rally Series)

Entry to JSR can be made by filling in the entry form on the Entry Booklet. JSR in Central Rally Aichi/Gifu 2019 is a non-championship event thus points scored in this rally will not be included in the 2019 JSR series points. While at the same time this is an authorised class in this rally and the top 3 finishers will be entitled to the prize.

# 4 Entry Details



# 4.9 Test Run

Participants in Open/JSR Class or JRC Class may take part in a test run held in the Ishino Circuit (264 Tsuchihashi, Ishino-cho, Toyota City, Aichi) on Wednesday 6 November between 10:00 and 15:00. Participation fee is 30,000JPY (plus tax) per car. Applications must be made along with your Central Rally Aichi/Gifu 2019 entry by filling in the Entry Booklet/Application Form.

### 4.10 Accommodation

Accommocation can be booked online through the below official hotel agency.

Book online by clicking on the link below (will open in mid September):

https://amarys-jtb.jp/crag2019/

JTB Business Network Inc., Chubu MICE Centre Global Gate 8/F, 4-60-12, Hiraike-cho, Nakamura-ku, Nagoya, Aichi, 453-6108 Japan TEL: +81 (0)52 446 5099 E-mail: cub\_mice@jbn.jtb.jp Business Hours: 10:00 –17:00 (JST, Mon-Fri)

# 4.11 Payment

Entry fees, accommodation and any other fees must be paid by wire transfer to the account below. Please make your payment immediately upon making your entry.

Bank Details

Currency	Japanese Yen (JPY)	
Name of the Bank	Resona Bank (0010)	
Branch	Shintoshin Banking Dept.	
Account No.	675-3492393	
SWIFT Code	DIWAJPJT	
City/Province	Shinjuku-ku, Tokyo	
Country	Japan	Pay
Account Holder	SAN'S INC.	Any
		No

Payments must be made in Japanese Yen. Any bank charges shall be borne by the sender. No cheques accepted.

#### 4.12 Refund Policy

Entry fees will be full refunded in case:

- 1) your entry has not been accepted; or
- 2) the rally has not taken place
- \* Those who are unable to take part in the rally due to unforeseen circumstances beyond his/her control (provided that his/her ASN gives legitimacy to the non-participation) will receive 50% refund.



# 5.1 Service Park Location

The Service Park will be located at the North Car Park in the Expo Park (Morikoro Park).

1533-1 Otsu, Ibaragabasama, Nagakute, Aichi 480-1342 GPS: 35°10.35.9′N – 137°05.14.1′E

The roads in there are surfaced with asphalt.

# 5.2 Service & Auxiliary Vehicles

Only service vehicles (identified with a Service Plate issued by the organiser) are allowed to access to the Service Park. Service vehicles are only allowed to set-up at times according to Access times for set-up section. Any vehicle accessing to the Auxiliary parking area must carry an Auxiliary Plate. Additional Auxiliary Plates may be ordered by contacting the Administrative Office. An extra Auxiliary Plate is 30,000JPY. Only one service vehicle per crew is allowed in the Service Park. Auxiliary vehicles are not allowed to enter the Service Park.

# 5.3 Restrictions on Ground Surface

Drilling holes in the Service Park tarmac or the concrete ground is strictly prohibited. Teams and competitors shall bring weights for tents or to use other possible alternatives without damaging the tarmac or the concrete ground. On Sunday 15 November, the Service Park Coordinator will inspect the Service Park area to check if there is any violation. Competitors shall accept compensation for damages incurred as a result of such the violation.

# 5.4 Access to the Service Park

The Service Park will open on Thursday 7 November from 17:00 to 21:00. It will be accessible between 07:00 and 21:00 from Friday 8 to Sunday 10 November.

Private security can be provided for a fee upon request. Extra Service Park facilities and services, such as electricity and internet connection, can also be provided upon request.

Speed limit in the Service Park is 30kph applied equally to all the vehicles incl. the rally cars. Violation is subject to penalties with a fine.

Please contact Service Park Coordinator Jun'ichi Fukui for directions to your allocated service area. E-mail: j-fukui@rally-japan.jp

# 5.5 Retirements and Re-starts

There will be a special overnight Parc Fermé at the Service Park for retired cars to re-start the rally. Any competitor wishing to re-start the rally must present their cars in this Parc Fermé one hour before the start of the next day at the latest. For Priority cars, a scrutineer will accompany a mechanic or a member of the crew when transporting the car from the Service Park to the special overnight Parc Fermé in the evening.

# 5 Service Park



# 5.6 Available Services

The following services will be provided at various points around the Service Park: Toilets; waste collection; water supply; and lightings (partially)

The following services are provided by the organiser upon request and at an additional cost: Private toilets; hazardous waste collection; private security; telephone and private internet access; power supply; water supply; tents and any necessary office supplies. Orders can be made by completing the form in Appendix and contact the organiser.

# 6 Two-way Radios

The use of two-way radios is strictly regulated in Japan. Those wishing to use a two-way radio must complete the application form on the Entry Booklet, with specifications such as the frequency, model number and transmission output of the radio. This must be submitted to Rally Japan Management Office by 7 September. Some two-way radio may not be permitted depending on frequency and transmitting output.

# 7 Fuel / Tyres

# 7.1 Fuel

No leaded petrol allowed in this event. Levels of lead will be checked in JIS K2255 test. Competitors may use FIA fuel conforming to the FIA International Sporting Code, Appendix J, Art. 252.9. The FIA fuel shall be arranged by the competitor himself and bring it to the designated location.

Between the close of scrutineering and the rally finish, refuelling can be done at the designated petrol stations shown on the Road Book.

# 7.2 Tyres

#### 7.2.1 Permitted Tyres

No studded tyres are permitted in this event.

#### 7.2.2 Tyre Quantities

No restrictions are placed on the maximum quantity of tyres.





# 8.1 Japanese Traffic Law / Customs Clearance

To make temporary imports into Japan, please read below for customs clearance.

1) **FIA CARNET** is required and mandatory for all overseas registered cars (i.e. rally cars, recce cars, service vans and other cars) that are to drive on public roads in Japan. The FIA Carnet is to be issued by the ASN of the country in which the vehicle is registered, and in order to clear customs with the FIA Carnet, a JAF certification (issued via the organiser) is required. The FIA Carnet and the certification serve as a temporary compliance document which should be carried in the vehicle at all time, ready to show whenever police and/or other authorities need to. All automobiles (incl. rally cars) driving on public roads must be covered by *Jibaiseki* (compulsory third party insurance).

NOTE: Cars from countries not ratified by Geneva Convention (The 1949 Geneva Convention on Road Traffic) will be required to undergo car inspection upon arrival in Japan and registered domestically, even if such the car has FIA Carnet. The inspection and registration require time and fees.

\* If the user of the car is different from the person registered in the Carnet, an appropriate application form for declaration must be submitted prior to the customs clearance.

2) **ATA CARNET** is needed for importing tools, parts, tyres and promotional items. All items imported under the ATA Carnet are to be re-exported after the rally. Even if only temporarily, the import of contraband goods is prohibited.

3) <u>PRO FORMA INVOICE</u> - please contact the organiser or your freight agent on use of pro forma invoices. Application for special permission to import hazardous goods, such as high pressure gas cylinders and medical supplies, must be submitted with required documents. You shall arrange importing such items by yourself. Anyone wishing to import vehicles and goods for the event are recommended to contact the official freight agent. Contact detail will be available shortly.

# 8.2 Regulations on Cars

Cars competing this rally must comply and observe all the relevant domestic laws and regulations such as the Road Vehicles Act and the Road Traffic Law, as well as the JAF National Sporting Regulations for Vehicles (lighting devices, noise level, etc) except when the FIA International Sporting Code, Appendix J defines otherwise.

#### 8.2.1 Classes

#### 8.2.1.1 FIA International

Cars eligible to enter this class are those comforming to the 2019 FIA Regional Rally Sporting Regulations, Art. 4; and the 2019 FIA Regional Rally Sporting Regulations V4 (APRC), Art. 4 (incl. those eligible national/regional cars).

**8.2.2 Japan Super Rally Series (JSR)** \*non-championship event (not included in the season points) 4WD Class: Cars complying with 2019 FIA Regional Rally Sporting Regulations, Art. 4; or JSR 2WD Class: Cars complying with 2019 FIA Regional Rally Sporting Regulations, Art. 4; or JSR

### 8.2.3 National

Cars eligible to enter this class are R, RJ, RPN and AE comforming to the 2019 JAF National Sporting Regulations, Volume 2 "Regulations on Rally Cars".



#### 8.2.2 Cars Registered Outside Japan

For cars that are not permanently registered in Japan, two documents (below (a) and (b)) are required and must be carried in the car at all times. (c) is optional but highly recommended.

- (a) <u>A translation of the Carnet</u>, issued by JAF and distributed by the organiser. This document serves as a temporary vehicle compliance document. For rally cars this is included in the entry fee, however for other cars minimal processing charge will be applied.
- (b) *'Jibaiseki'*, compulsory vehicle liability insurance. Every automobile (incl. rally cars) that drives on public roads in Japan are required to be covered by it. The policy can be purchased at 6,500JPY for cars not registered in Japan.
- (c) **<u>Rally car insurance</u>** (third party insurance). This is recommended for rally cars and recce cars. The insurance premium is approximately 25,000JPY depending on the cylinder capacity.

The Entry Booklet at the back of this Rally Guide 1 contains a section on importing cars. Details on the car are required for documents (b) and (c) above.

#### 8.3 Driving in Japan

Overseas visitors shall have a valid Japanese licence or International Driving Permit to drive on public roads. Only the International Driving Permits issued under the 1949 Geneva Traffic Convention (stated as such, on the front of the document) is valid to drive in Japan. Please contact the organiser if you are unable to obtain such a licence.

German, French, Swiss, Italian, Belgian and Taiwanese driving licence holders may request a translation of their licence from JAF. The combination of this translation and your original driving licence is accepted as valid alternative to the 'Geneva Convention' International Driving Permit. If your driving licence is not any of the above, you will be required to take a practical test to swich to a local licence (referred to as "Gaimen Kirikae"). For more detail on Gaimen Kirikae, please refer to the following website: http://www.jaf.or.jp/e/switch.htm

#### 8.4 Insurance

All competition cars registered outside Japan shall carry compulsory third party insurance (*jibaiseki*) and voluntary bodily injury/property damage insurance that will be effective throughout the event. Within the scope of each provision shown below, the cometition cars registered outside Japan and their crew members are covered by the insurance arranged by the organiser. \* All figures are converted at 110JPY into a USD.

#### 8.4.1 Special Stages

Coverages for Special Stage spectators are as follows.

- 1) Death: up to 100,000,000JPY (equivalent to 953,000USD)
- 2) Hospitalisation: 7,500JPY per day (72USD/day) \*Maximum 180 days from the day of the accident
- 3) Outpatient treatment: 5,000JPY per day (47USD/day) \*Maximum 90 days within 180 days from the day of the accident.



# 8.4.2 Liaison

Coverages for public liability (bodily injury/property damage) on road sections are as follows. 1) Death/injury: unlimited

- 2) Property damage: up to 5,000,000JPY (48,000USD) \*Accidents on Special Stages will also be covered.
- 3) Passenger: up to 5,000,000JPY (48,000USD)

\*Hospitalisation will be covered maximum 180 days from the day of the accident. \*Outpatient treatment will be covered maximum 90 days within 180 days from the day of the accident.

The coverage of the organiser-arranged insurance will come into effect at the start of LEG1 and cease at the finish or at the moment of retirement or exclusion. Service vehicles, including those bearing official plates issued by the organiser, will never be considered as official participants of the rally, thus they are not covered under the insurance policy of the rally and will remain sole responsibility of each owner.

# 8.4.3 Rally Cars Registered in Japan

All competition vehicles registered in Japan must be covered by voluntary third party insurance valid for the entire rally competition. The insurance must cover at least:

- 1) Death/injury: up to 20,000,000JPY (180,000USD) or over
- 2) Property damage: 2,000,000 (18,000USD) or over
- 3) Passenger: 10,000,000JPY (91,000USD) or over

\*JMRC mutual aid system (solatium) can be used for Passenger insurance.

The insurance above can also be arranged by the rally secretariat. Download the application form from the website. Your insurance application must come with the rally entry form.

# 8.4.4 Insurance for Team Members (except crew)

Coverages for public liability (bodily injury/property damage) on road sections are as follows. 1) Death: up to 10,000,000JPY (91,000USD)

2) Hospitalisation: 5,000JPY per day (45USD/day) \*Maximum 180 days from the day of the accident. Premium is 550JPY (5USD) per person which is valid for one week.

# 8.5 Traffic Rules Unique to Japan

Japan is unique in its traffic rules. Road signs are almost the same as the global standard, but some are different of which particular attention should be given to the STOP sign. Stop signs in most countries are in hexagon while those in Japan are in inverted triangle having similar appearance to "Give Way". Vehicles have to come to a full stop before crossing any railway tracks. Typical speed limits are



40kph in urban areas and 60kph elsewhere unless otherwise indicated on speed limit signs. Full details can be found on the National Police Agency website:

https://www.keishicho.metro.tokyo.jp/multilingual/english/traffic\_safety/traffic\_rules/index.html



All helicopters flying in support of the rally must be pre-registered with the organiser. There will be a standard protocol to control rally airspace and only registered aircraft will be permitted to fly in this space. The helicopter registrations are subject to fees. A schedule of landing sites and GPS locations will be available later. Attendance at the pilot's briefing is obligatory for all pilots. Closing date for helicopter registrations is Saturday 31 August.

# 10 Hospitality Arrangements

Those wishing to offer hospitality to your VIP clients, please contact the management office.

# 11 Accommodation Bookings

Accommodation is not included in the entry package. The event's official hotel agency will assist you in arranging accommodations for your stay during the rally. Details are shown on the page 14 "4.10 Accommodation". Otherwise you may make arrangements by yourselves.



# **12.1 Reconnaissance Schedule**

Two reconnaissance sessions will be conducted on competition crew under the organiser's control. Reconnaissance #1 takes place on Thu 7 Nov between 13:00 and 17:00, and reconnaissance #2 on Fri 8 Nov between 5:00 and 15:30. Registrations for reconnaissance #1 open at Rally HQ on Thu at 10:00 (until 12:00), and for #2 on Fri at 4:00 where each crew must receive a "recce card" and a "vehicle identification card". The reconnaissance schedule will be shown in the Supplementary Regulations, Appendix 2.

# **12.2 Reconnaissance Vehicle**

Reconnaissance must be performed on a car with no livery.

# 12.3 Reconnaissance Tyres

Road-homologated series production tyres for asphalt must be used for reconnaissance.

### 12.4 Rules for Crew to Observe

**12.4.1** The vehicle identification card must be prominently affixed at all times during the course of reconnaissance.

**12.4.2** Crews are authorised to drive a maximum of two passages on each special stage within the given time (special stages run twice are considered to be one special stage).

# **12.5 Traffic Controls**

**12.5.1** During reconnaissance, competitors must comply strictly with the road traffic laws and any further requirements of the organiser as published in the Supplementary Regulations or in the bulletins. At all times, the safety and rights of other road users must be respected. Officials may monitor the behaviour of competitors on the reconnaissance route with visual contact, measuring device, photographic or video. All offences will be reported to the stewards who may impose a maximum penalty of refusal of rally start.

**12.5.2** Speed limits as signposted on all roads used during reconnaissance must be observed. Failure to comply will result in a penalty to be applied by the stewards according to the 2019 FIA Regional Rally Sporting Regulations, Art. 20.2.

# 12.6 GPS Tracking Device

#### **Safety Tracking**

According to the FIA Regional Rally Sporting Regulations, Art. 65.2, the use of a safety tracking system is strongly recommended. For safety and operational purposes, all competition cars taking part in Central Rally Aichi/Giru 2019 must be equipped with a RallySafe tracking system.

### **How it Works**

Tracking system equipped with iridium satellite and low-powered radio allows the vehicle to communicate with each other: transmit information to and from the car and enables you to see it on the monitor. The information includes a car ahead of you is slowing down or stationary; and whether the track is clear (OK) or required urgent assistance (SOS) when a car ahead is stationary.

More details on the system are available on RallySafe website <a href="http://rallysafe.com.au/>">http://rallysafe.com.au/></a>.

# RallySafe Components

### Item to hire:

RallySafe main unit (the monitor on the upper left)

# Items to be arranged by yourself:

Antenna kit (all other items than the monitor) including antenna, brakets and cables.

The kit is available for purchase at:

• <u>RallySafe online shop</u> <http://rallysafe.com.au/> 175.00 - 185.00AUD (plus shipping & import duties)

# • TERZOMARUMURA LLC. < https://terzo.thebase.in/items/19278460>

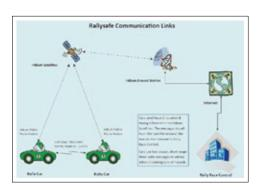
25,000JPY (plus tax)

Antenna kit will be sold onsite as well in very limited supply. Note, however, that it will come with a higher price and the delivery is scheduled immediately before scrutineering. Therefore we strongly recommend you to buy in advance.

You must install the antenna kit by yourself by the time scrutineering commences on Friay 8 November. The RallySafe main unit (monitor) will be rented at the time of scrutinnering. Install the unit on your car and have its operation check done by a RallySafe staff.

# **Unit Return**

The RallySafe main unit shall basically be collected at the entry of the final Parc Fermé. Uninstall the unit at the final service and return it to a RallySafe staff at the Parc Fermé. In case you are unable to return the unit at the Parc Fermé due to retirement or any other events, get it back to the rally secretariat at the HQ no later than 19:00 on Sunday 10 November. Failure to do so may result in a return by international mail/courier at your own expense.











# **RallySafe Full Functionalities Summary**

Standard Functions	Detail
Transport (Liaison) Screen	Displayed throughout the event in transport stage
Stage Screen	Displayed whenever vehicle is in competion
Push to Pass	Warns slower forward vehicles that you intend to overtake
Slow Car	Warns following drivers that a vehicle ahead has reached minimum speed
Hazard (Yellow Screen)	Warns following drivers that a vehicle ahead is stationary and is in hazardous position. Distance to hazard is displayed
OK (Green Screen)	Warns oncoming drivers that a vehicle ahead is stationary but not in a hazardous position. Approaching vehicles are safe to pass at current speed. Distance to hazard is displayed
SOS (Red Screen) Flasing	Warns oncoming drivers that a vehicle ahead is stationay, in a hazardous position and is in need of urgent assistance. Distance to hazard is displayed
SOS (Red Screen) Solid	Warns oncoming drivers that a vehicle ahead is stationay, in a hazardous position and it has been acknowledged that assistance is required. Distance to hazard is displayed
Timing	Timing unit has the ability to time from 1 sec to 0.1 sec depending on event requirements (timing to 0.01 sec is in development). Stage times can be viewed on screen.
Additional Functions	Detail
Stalled Car on Grid Race Safe only	Warns cars of stalled vehicle ahead and displays distance to the vehicle. Grid position can also be displayed
Flag Signals	Any flag signals can be displayed automatically or manually by Rally HQ. Can include Red flag or Stage downgrade.
Speed Restrictions	All forms of speed restrictions are displayed and logged from Restricted speed zones to service point speeds etc
Max Speed	Warns competitors that they have reached or exceeded the maximum speed allowed for the event. This notification is logged to unit and can be reviewed for infringement identification
Virtual Footage	Virtual footage of vehicles is available

RallySafe Video Tutorial http://rallysafe.com.au/competitors-tm





# **13.1 Scrutineering**

#### 13.1.1 Scrutineering Venue and Timetable

Venue Scrutineering Garage at Morikoro Park (TBC)

Date Friday 8 November between 10:00 and 16:00 (TBC)

Gearbox and differential markings (incl. spare ones) for all cars, and turbocharger sealing for turbocharged cars will be done at scrutineering in accordance with the communication schedule that will be issued before 7 November 2019.

# 13.1.2 Mud Flaps

Competition cars may be equipped with mud flaps in conformity to the FIA International Sporting Code, Appendix J, Art. 252.7.7.

# 13.1.3 Windows / Nets

The use of silvered or tinted films on the side and on the rear window is authorised in accordance with the FIA International Sporting Code, Appendix J, Art. 253.11.

# 13.1.4 Crew's Safety Equipment

All crew must wear homologated crash helmet, racing overall, underwear, gloves, shoes, balaclave and FHR (such as HANS). All those equipment must be presented for scrutineering to be checked for compliance with the FIA International Sporting Code, Appendix L, Chapter III.

# 13.1.5 Noise Level

Temporary imported cars must comply with the noise level regulations of the country which the car is registered in. Cars registered in Japan must be compliant with the Road Transport Vehicle Act, Art 3.

# **13.1.6 National Regulations**

Unlicensed use of radio is not permitted. See page 16 "6 Two-way Radios".

# 13.1.7 Emergency Stop Switch (Kill Switch)

All competition cars on the International Class must be equipped with an emergency stop (kill) switch that complies with the FIA International Sporting Code, Appendix J, Art. 253.14.

# 13.1.8 Fire Extinguisher

Fire extinguishers are compulsory for all competition cars and must be in compliance with the FIA International Sporting Code, Appendix J, Art. 253.7.

# **13.1.9 Special Requirements**

Each competition car must carry two red reflective triangles, flare, red beacon, tow rope, first aid kit, and a red "SOS" sign and on the reverse a green "OK" sign in A3 format, all of which must be kept within easy reach.

# 13.1.10 GPS Tracker

All competition cars taking part in Central Rally Aichi/Giru 2019 must be equipped with a RallySafe safety tracking (GPS) system. All competitors must make provision in their cars for the installation of the system. The correct functioning and installation of the system will be checked at scrutineering.



### 13.1.11 On-board Camera

The entrant of any car which carries an on-board camera must make a prior application at the same time as your rally entry. Whether the camera is installed inside or out of the car, you are required to have it properly installed by the time of scrutineering. Authorised cameras will be identified by an adhesive decal. No unauthorised shooting allowed. All rights of the on-board camera footage are reserved by the organiser and consequently the organiser may demand submission of any such footage.

# **13.2 Post Event Scrutineering**

#### Venue and Date

VenueScrutineering Garage in Expo Park (TBC)DateSun 10 Nov at around 16:30 - (TBC)

# **13.3 Advertising and Rally Plate**

#### 13.3.1 Windows

Advertising is allowed on the car body including the roof while those on top of the front windscreen is allowed only on the cars registered outside Japan. The advert size must be 10cm or smaller in height from the top edge of the front windscreen, and 8cm or smaller in height from the top edge of the rear windscreen.

### 13.3.2 Restrictions

There are no restrictions on advertising, including those of alcoholic beverages and tobacco, to be affixed on the competition cars and team wears.

#### **13.3.3 Rally Plates and Competition Numbers**

The organiser will provide each crew with a set of a rally plate and identification numbers in accordance with the 2019 FIA Regional Rally Sporting Regulations, Art.18 and 19. As detailed on Appendix 4, they must be affixed to their car in the positions prior to scrutineering and must be visible for the duration of the rally. A fine of 54,000JPY will be imposed on violators.



DateFriday 8 November between 16:00 and 17:00 (TBC)VenueExpo Park SS Reverse Short Course (TBC)Distanceapprox. 2.0km

# 15 Start of the Rally

Date	Friday 8 November 18:00 – (TBC)
Venue	Ceremonial Start Area in Expo Park (TBC)
Procedure	The rally starts one after another with a flag off given by a guest. The start interval will
	be directed by rally marshals.

# 16 Finish of the Rally

Date	Sunday 10 November around 16:13 – (TBC)
Venue	Finish Podium in Expo Park (TBC)
Procedure	Top three finishers (crew) in each class will claim a podium for the prize-giving
	ceremony. All others are asked to pass through the podium.

# 17 PR Activities

# **17.1 Press Conference**

Date	Friday 8 November 17:00 – (TBC)
Venue	Media Centre in Expo Park (TBC)
Attendee	Top crew in each class

# **17.2 Opening Ceremony and Photocall**

Date	Friday 8 November 17:30 – (TBC)
Venue	Start Podium in Expo Park (TBC)
Attendee	Attendance is mandatory for all crew. Guests will be invited.

# 17.3 Ceremonial Start

As described in "15 Start of the Rally" above.



# **17.4 Ceremonial Finish**

As described in "16 Finish of the Rally" on the previous page.

### 17.5 Podium Ceremony and Post Event Conference

 Date
 Sunday 10 November 18:00 – (TBC)

 Venue
 Expo Park (TBC)

 Programme
 Prize-giving ceremony for the top three finishers in each category takes place at the podium.

# 18 Media Accreditation

Those wishing to cover "Central Rally Aichi / Gifu 2019" are asked to pre-register online. Visit Rally Japan website "MEDIA" page between 15 and 31 October to apply for media accreditation.

Rally Japan Media Relations Office (c/o SAN's Inc.) Shinjuku Eastside Square 7/F, 6-27-30 Shinjuku, Shinjuku-ku, Tokyo 160-8469 Phone: 03 6897 4823 Fax: 03 6897 4840 E-mail: media@rally-japan.jp

# 19 Credentials and Car Passes

Details will be described on Rally Guide 2.

# 20 Medical and Safety Service

# **20.1 Emergency Numbers**

Ambulance / Fire	119
Police	110





# 20.2 Hospitals

#### **Tomei Byoin**

1-1110 Sakuta, Nagakute, Aichi N 35°11′31.3″, E 137°02′59.5″ TEL +81 (0)561 62 7511 www.med-junseikai.or.jp/tomei/

#### Tosei General Hospital

160 Nishioiwake-cho, Seto, Aichi N 35°13'33.2", E 137°04'54.4" TEL +81 (0)561 82 5101 www.tosei.or.jp/index.html

#### **Nisshin Orido Hospital**

110 Nishitamen, Orido-cho, Nisshin, Aichi N 35°07'24.4", E 137°02'28.6" TEL +81 (0)561 73 7771 http://daiikai.jp

# **Emergency Medical Support (Trauma and Acute Critical Care Centres)**

Below are the Trauma and Acute Critical Care Centres as tertiary medical facilities providing 24-hour medical care for those who need urgent diagnostic treatment. They accept severe cases only transported from primary/secondary medical facility and by ambulance/HEMS. During the course of the rally, Rally HQ will arrange an ambulance for any case requiring acute care.

#### **Aichi Medical University Hospital**

1-1 Yazakokarimata, Nagakute, Aichi N 35°11′29.4″, E 137°02′55.8″ TEL +81 (0)561 62 3311 www.aichi-med-u.ac.jp/hospital/

#### **Gifu University Hospital**

1-1 Yanagido, Gifu, Gifu N 35°28'06.9", E 136°44'01.1" TEL +81 (0)58 230 6000 www.hosp.gifu-u.ac.jp

When you need medical care (for non acute cases) during the rally weekend, the local information services below will be of help to find out a hospital to address your symptom.

AICHI hospital information: 052 263 1133

GIFU hospital information: 058 262 3799

#### 20.3 Pharmacies (drugstores near Service Park)

Shop Name	Location (GPS Coordinates)	Phone	Shop Hours
Drug Sugiyama Nagakute Store	N 35°10'17.1", E 137°02'41.4"	0561 62 9381	10:00 – 21:00
Sugi Drug Nagakute Store	N 35°10'20.1", E 137°01'58.9"	0561 64 2515	9:00 - 22:00
B&D Nagakute Higashiura Store	N 35°10'20.1", E 137°01'58.9"	0561 42 5501	10:00 – 22:00
AEON Pharmacy AEON Style Nagakute Store	N 35°10'24.7", E 137°03'02.4"	0561 61 5520	9:00 – 22:00
V · Drug Nagakute Store	N 35°10'38.7", E 137°02'14.2"	0561 63 1731	9:00 - 21:00

# **20.4 Towing Services**

The organiser will arrange towing lorries to be on standby in each Special Stage. In case of an accident occurred in SS, the lorry will tow the accident car off the SS (paid service). Contact Rally HQ for other towing services than the above.





# 21.1 Hotels

Hotel Name	Location (GPS Coordinates)	Phone	Website	Distance
Via Local Roads				
Seto Park Hotel	N 35°13'40.3", E 137°06'08.8"	0561 85 3333	www.setoparkhotel.co.jp	6.8km
Sunplaza Seasons	N 35°11'25.2", E 137°01'03.3"	0573 26 2121	www.sunplaza-seasons.jp	11.2km
lzumi Inn	N 35°02'54.6", E 137°00'22.7"	0562 93 0093	www.mb.ccnw.ne.jp/izm	18.8km
Sir Winston Hotel Nagoya by the Strings	N 35°08'16.7", E 136°57'48.3"	052 861 7901	www.strings-hotel.jp/yagoto	16.7km
Hotel Rubla Ohzan	N 35°10'00.5", E 136°56'54.9"	052 762 3105	www.rubura.org/	13.6km
Hotel Route Inn Nagoya Imaike Station	N 35°10'11.7", E 136°56'07.7"	052 745 3211	www.route-inn.co.jp/hotel_list/ aichi/index_hotel_id_591/	13.7km
Mielparque Nagoya	N 35°10'16.9", E 136°55'43.8"	052 937 3535	www.mielparque.jp/nagoya/	16.8km
Via Toll Road "E1" towards	Toyota			
Royal Hotel Uohachi	N 35°04'15.8", E 137°06'58.8"	0565 28 7700	http://uohachi.co.jp/	17.4km
AB Hotel Toyota Motomachi	N 35°04'46.0", E 137°07'28.7"	0565 31 8005	www.ab-hotel.jp/motomachi/	18.0km
Hotel Matsukaze	N 35°03'43.3", E 137°08'24.9"	0565 28 2797	www.hotelmatukaze.com/	19.3km
Via Toll Road "Sanage Gree	en Road"			
Sanage Onsen Hotel Kinsenkaku	N 35°10'56.9", E 137°09'07.9"	0565 45 6111	www.sanageonsen.jp	11.4km
Via Toll Road "E1" towards	Kasugai and Komaki			
Hotel Grand Tiara Kasugai	N 35°15'51.0", E 136°59'30.0"	0568 89 1122	www.grandtiara.com/kasugai/	21.8km
Castle Inn Komaki	N 35°17'37.8", E 136°54'31.5"	0568 71 1230	https://hpdsp.jp/castle-inn-komaki/	30.6km
AB Hotel Komaki	N 35°17'40.3", E 136°54'16.1"	0568 71 1005	www.ab-hotel.jp/komaki/	33.0km
Route-Inn Grantia Komaki	N 35°16'58.8", E 136°53'37.6"	0568 71 0011	www.hotel-grantia.co.jp/komaki/	32.6km
Komaki City Hotel	N 35°17'18.1", E 136°55'36.4"	0568 75 0075	www.greens.co.jp/komaki/	32.6km
Meitetsu Komaki Hotel	N 35°17'21.3", E 136°55'41.1"	0568 75 7111	www.mei-komakihotel.co.jp/	28.1km
Via Toll Road "C3" towards	Kachigawa			
Hotel Plaza Kachigawa	N 35°13'51.3", E 136°57'23.5"	0565 58 3500	www.theplaza.co.jp/	19.7km
Business Hotel Fiz Nagoya Airport	N 35°14'46.5", E 136°55'18.9"	0568 65 6110	www.hotel-fiz.com/	23.1km





Hotel Name	Location (GPS Coordinates)	Phone	Website	Distance	
5-Star Hotels in Nagoya City	/ Centre				
Hilton Nagoya	N 35°10'03.6", E 136°53'41.1"	052 212 1111	www.hiltonnagoya.com/	26.6km	
Nagoya Kanko Hotel	N 35°10'07.1", E 136°53'42.9"	052 231 7711	www.nagoyakankohotel.co.jp/	26.4km	
Hotel Nagoya Castle	N 35°11'08.9", E 136°53'44.3"	052 521 2121	www.castle.co.jp/hnc/	28.5km	
Nagoya Marriott Associa Hotel	N 35°10′16.0″, E 136°53′03.0″	052 584 1111	www.associa.com/nma/	27.0km	

# 21.2 Other Facilities

Shop Name	Location (GPS Coordinates)	Phone	Shop Hours
Convenience Stores near Service Park			
Ministop, Toyota Yakusa-cho	N 35°10'38.6", E 137°06'22.6"	0565 48 6262	24 hours
FamilyMart, Nagakute IC	N 35°10'22.5″, E 137°03'47.2″	0561 64 5117	24 hours
Seven-Eleven, Maeguma Nagakute	N 35°10'33.5", E 137°04'20.0"	0561 63 7890	24 hours
FamilyMart, Nagakute Park West	N 35°10′04.0″, E 137°04′59.8″	0561 64 2012	24 hours
Supermarkets			
Apita, Nagakute	N 35°10'21.0", E 137°02'18.2"	0561 63 6777	10:00 – 21:30
Aoki Super, Nagakute	N 35°10'21.7", E 137°02'23.3"	0561 62 9066	10:00 - 20:00
Mall			
AEON Mall, Nagakute	N 35°10'23.2", E 137°03'03.3"	0561 63 7711	10:00 – 22:00
DIY Store			
Royal Home Center, Nagakute	N 35°10'21.1", E 137°03'04.5"	0561 62 9088	06:30 – 20:30





Bank Name		Location (GPS Coordinates)	Opening Ho	urs
АТМ				
Seto Yamaguchi Post Office (Ja	pan Post Bank)	N 35°11′58.99″, E 137°5′46.29″	Mon-Fri: 9:00 Weekends & I	– 17:30 nolidays: 9:00 – 17:00
Juroku Bank, AEON Mall Nagakute		N 35°10'24.65", E 137°3'2.35"	10:00 – 22:00	
MUFG Bank, AEON Mall Nagak	sute	N 35°10′24.65″, E 137°3′2.35″	10:00 – 22:00 (every third F	ri: 9:00 – 21:00)
Japan Post Bank, AEON Mall N	agakute	N 35°10'24.65", E 137°3'2.35"	Mon-Sat: 10:0 Sun & holiday	00 – 22:00 vs: 10:00 – 21:00
Ogaki Kyoritsu Bank, AEON Ma	all Nagakute	N 35°10′24.65″, E 137°3′2.35″	Mon-Sat & ho Sun: 10:00 – 2	lidays: 10:00 – 22:00 1:00
The Bank of Nagoya, AEON Ma	all Nagakute	N 35°10′24.65″, E 137°3′2.35″	Mon-Fri: 10:00 Weekends & I	0 – 22:00 nolidays: 10:00 – 21:00
Aichi Bank, AEON Mall Nagaku	ite	N 35°10′24.65″, E 137°3′2.35″	10:00 – 22:00	
Shop Name	Category	Location (GPS Coordinates)	Phone	Opening Hours
Food Deliveries				
Pizza Hut, Nagakute	Pizza	N 35°10'30.92", E 137°2'10.56"	0561 67 6300	11:00 – 23:00
Domino's Pizza, Irigaikekoen	Pizza	N 35°10′2.46″, E 137°2′0.9″	0561 64 7711	11:00 – 24:00
Sushi Gin no Sara, Fujigaoka	Sushi	N 35°10′39.82″, E 137°1′3.67″	052 769 3451	10:00 – 21:30
Takuhai Cook 123, Seto	Bento (lunch box)	N 35°13'36.0", E 137°6'21.82"	0561 89 7712	9:00 – 18:00
Kasaneya, Fujigaoka	Pork Cutlet	N 35°10′32.0″, E 137°01′25.5″	052 768 6139	10:30 – 22:00
Late-night Eats				
Joyfull, Aichi Seto	Diner-style Restaurant	N 35°12'32.89", E 137°4'41.46"	0561 89 5507	24 hours
Bikkuri Donkey, Nagakute	Hamburg Steak	N 35°10'15.32", E 137°2'48.49"	0561 62 8995	11:00 - 2:00
Gusto, Seto	Diner-style Restaurant	N 35°12′50.34″, E 137°4′18.11″	0561 89 2701	8:00 – 2:00
Saizeriya, Nagakute	Casual Italian	N 35°11′30.76″, E 137°2′26.62″	0561 64 7015	11:00 – 24:00
Gusto, Irigaikekoen	Diner-style Restaurant	N 35°9'52.79", E 137°2'16.63"	0561 64 1325	Mon-Fri: 8:00 – 2:00 Sat & Sun: 7:45 – 2:00
Gyoza no Ohsho, Nagakute	Chinese	N 35°10'21.95", E 137°1'51.23"	0561 62 6907	Mon-Sat: 11:00 – 3:30 Sun: 11:00 – 0:30





Shop Name	Location (G	PS Coordinates)	Phone	Website	
Door-to-door Delivery Services					
Yamato Transport, Aichi	N 35°10′29.3	3", E 137°04'24.7"	0561 61 5005	www.kuron	ekoyamato.co.jp
Meitetsu Transportation, Nagoya Higasl	ni N 35°09′48.2	2", E 137°05'12.0"	0561 61 2411	www.meite	tsuunyu.co.jp
Sagawa Express, Meito	N 35°10′25.2	2", E 137°01′12.0″	052 704 0052	www.sagaw	va-exp.co.jp
Shop Name	Category	Location (GPS Co	oordinates)	Phone	Opening Hours
Auto Garages					
LUCK Co., Ltd.	Motorsport Tuning	N 35°10'33.5", E 1	37°03'42.5"	0561 63 0101	9:00 – 20:00
Renault, Nagoya Higashi	Renault Dealer	N 35°10'15.59", E	137°2'52.28"	0561 76 6700	10:00 – 19:00
Honda Cars, Seto Hishino	Honda Dealer	N 35°12'36.84", E	137°5'11.03"	0561 82 1251	9:30 – 19:00
Toyota Collora Chukyo, Seto Akashige	Toyota Dealer	N 35°12'37.11", E	137°4'45.45"	0561 84 6101	9:30 – 18:00
Netz Toyota Higashinagoya, Nagakute	Toyota Dealer	N 35°10'18.07", E	137°2'39.66"	0561 63 8833	10:00 – 19:00
Suzuki Jihan Chubu, Nagakute	Suzuki Dealer	N 35°11'0.1", E 13	37°2'26.85"	0561 64 1230	10:00 – 18:30
Netz Toyota Chukyo, Seto	Toyota Dealer	N 35°12'11.31", E	137°3'8.34"	0561 84 6661	10:00 – 19:00
Nissan Prince, Nagoya Seto	Nissan Dealer	N 35°12'8.15", E 1	137°3'2.77"	0561 85 1332	
Aichi Nissan Motor, Owariasahi	Nissan Dealer	N 35°12'7.72", E 1	137°2'57.31"	0561 52 5551	10:00 – 19:00
Mazda Ẽ fini, Seto	Mazda Dealer	N 35°13'2.95", E 1	137°4'33.35"	0561 85 3131	10:00 – 19:00
Chubu Mitsubishi, Green Road	Mitsubishi Dealer	N 35°10'19.78", E	137°2'12.62"	0561 63 2611	10:00 – 19:00
Audi, Meito	Audi Dealer	N 35°10'18.21", E	137°2'10.92"	0561 65 0373	9:30 – 19:00
Toyota Collora Nagoya, GR Garage Nisshin Takenoyama	Toyota Dealer	N 35°9'39.99", E 1	37°2'28.66"	0561 74 7571	10:00 – 18:30





# 22.1 Special Stages

SS No.	SS Name	SS Distance
SS1/5	Nukata	14.00km
SS2/6	Mikawako	14.90km
SS3/4	Okazaki Central Park	1.50km
SS7/12	Akechi	8.04km
SS8/13	Inabu	14.63km
SS9/14	Shitara	14.86km
SS10/11	Expo Short	2.05km

# 22.2 Hospitality Lounge

Hospitality lounge will be open to the competitors, team members, team guests and sponsors. Two each lounge passes per car will be provided to the Open/JSR participants. Extra passes, valid for Sat and Sun, are available at 7,000JPY each upon request. We offer light meals during lunch time on Sun, and non-alcoholic beverages & snacks all day.

<b>Opening Hours</b> (TBC)	Fri 8 Nov	16:00 - 18:00	
	Sat 9 Nov	13:00 - 17:00	
	Sun 10 Nov	9:00 - 16:00	*lunch time: 11:00 - 13:00

# 22.3 Sponsorship Enquiries

For sponsorship deal, please contact:

Rally Japan Management Office (c/o SAN's Inc.) Shinjuku Eastside Square 7/F, 6-27-30 Shinjuku, Shinjuku-ku, Tokyo 160-8469 Phone: 03 6897 4823 Fax: 03 6897 4840 E-mail: info@rally-japan.jp



#### Central Rally Aichi / Gifu 2019 ITINERARY (ver. 1.7)

tart L	EG1 (Section 1, 2)	Saturday	(Sunrise 6:2	0, Sunset 1	6:50 in Nag	gakute Cit
тс	LOCATION	SS dist.	Liaison dist.	Total dist.	Target time	First car due
0	Start - (Expo Park)					7:40
RZ	Refuel - Petrol Station (Fujioka SS Cosmo)		(10.99)	(10.99)	(0:15)	(7:55)
1	Distance to next refuel	(30.40)	(93.77)	(124.17)		
1			58.45	58.45	1:17	8:57
SS1	Nukata 1	14.00	-	-	-	9:00
2			12.36	26.36	0:37	9:37
<b>SS2</b>	Mikawako 1	14.90	-	-	-	9:40
3			29.08	43.98	1:02	10:42
SS3	Okazaki 1	1.50	-	-	-	10:45
RZ	Refuel - Petrol Station (Usami Okazaki IC SS)		(4.87)	(6.37)	(0:11)	(10:56)
2	Distance to next refuel	(0.00)	(79.56)	(79.56)		
3A	Expo Park Regroup & Technical Zone IN		48.47	49.97	1:05	11:50
ЗB	Expo Park Regroup & Technical Zone OUT & Service IN				0:10	12:00
3C	Service IN		0.42	0.42	0:03	12:03
	Service A (Expo Park)	(30.40)	(148.78)	(179.18)	0:30	
3D	Service OUT	-	-	-	-	12:33
RZ	Refuel - Petrol Station (Usami Okazaki IC SS)		(35.96)	(35.96)	(0:30)	(13:03)
3	Distance to Finish	(30.40)	(86.93)	(117.33)		
4			39.13	39.13	1:00	13:33
SS4	Okazaki 2	1.50	-	-	-	13:36
5			18.46	19.96	0:31	14:07
SS5	Nukata 2	14.00	-	-	-	14:10
6			12.36	26.36	0:37	14:47
SS6	Mikawako 2	14.90	-	-	-	14:50
6A	Technical Zone IN		52.11	67.01	1:24	16:14
6B	Technical Zone OUT - Flexi Service IN				0:10	16:24
	Flexi Service (Expo Park)	(30.40)	(122.06)	(152.46)	0:45	
6C	Flexi Service OUT - Parc Fermé IN					17:09
	For all cars, (except re-starting crew), (Early check in allowed) To	C6C will close at -				21:00

14 June 2019





	t LEG2 (Section 3, 4)			21, Sunset 1		
тс	LOCATION	SS dist.	Liaison dist.	Total dist.	Target time	First car due
6D	Parc Fermé OUT - Service IN	-	-	-	-	6:30
6E	Service IN		0.83	0.83	0:03	6:33
	Service C (Expo Park)				0:15	
6F	Service OUT	-	-	-	-	6:48
RZ	Refuel - Petrol Station (Touji Kan Mae SS ESSO)		(2.39)	(2.39)	(0:05)	(6:53)
4	Distance to Finish	(37.53)	(91.16)	(128.69)		
7			46.79	46.79	1:14	8:02
SS7	Akechi 1	8.04	-	-	-	8:05
8			29.93	37.97	1:02	9:07
SS8	Inabu 1	14.63	-	-	-	9:10
9			7.65	22.28	0:32	9:42
SS9	Shitara 1	14.86	-	-	-	9:45
RZ	Refuel - Petrol Station (Inabu SS ENEOS)		(9.18)	(24.04)	(0:28)	(10:13)
5	Distance to Finish	(12.14)	(98.23)	(110.37)		
10			58.77	73.63	1:30	11:15
SS10	Expo Short 1	2.05	-	-	-	11:18
10A	Expo Park Regroup & Technical Zone IN		0.54	2.59	0:05	11:23
10B	Expo Park Regroup & Technical Zone OUT & Service IN				0:10	11:33
10C	Service IN		0.42	0.42	0:03	11:36
	Service D (Expo Park)	(39.58)	(144.10)	(183.68)	0:45	
10D	Service OUT	-	-	-	-	12:21
11			0.76	0.76	0:03	12:24
SS11	Expo Short 2	2.05	_	-	-	12:27
12			47.34	47.34	1:06	13:27
SS12	Akechi 2	8.04	-	-	-	13:30
RZ	Refuel - Petrol Station (Inabu SS ENEOS)		(22.34)	(30.38)	(0:45)	(14:15)
6	Distance to Finish	(29.49)	(73.56)	(103.05)		
13			29.93	37.97	1:12	14:42
SS13	Inabu 2	14.63	_	_	-	14:45
14			7.65	22.28	0:32	15:17
SS14	Shitara 2	14.86	-	_	-	15:20
14A	Expo Park Podium Holding IN		58.32	73.18	1:25	16:45
	Expo Park Podium Ceremony				0:30	17:15
	Sunday totals	79.16	288.10	367.26		

Totals of the Rally			Liaison	Total	%
Saturday	6SS	60.80	270.84	331.64	18.3
Sunday	855	79.16	288.10	367.26	21.6
Total	1455	139.96	558.94	698.90	20.0



Reconnaissance schedule and route will be announced later in a communication.

# Appendix 3 | Competitors Relations Officer (CRO)



Naoto MARUYAMAJapaneseEnglish

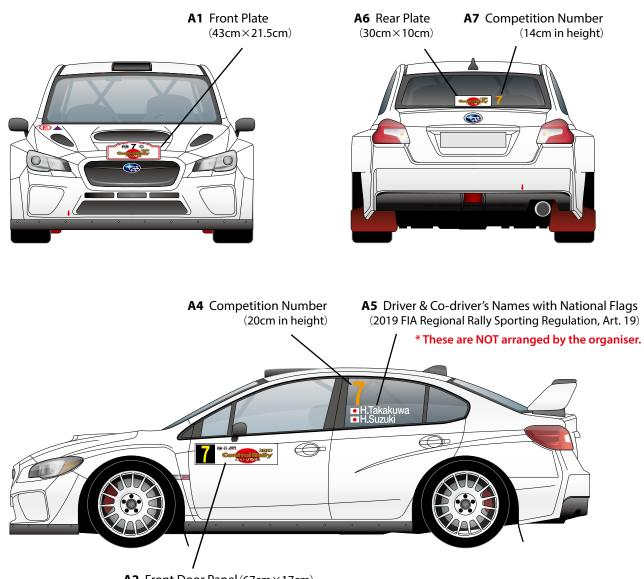
The CRO's contact detail and schedule will be announced later in a communication.



Competition numbers, advertising and driver's & co-driver's names shall be properly affixed on the car in conformity with the 2019 FIA Regional Rally Sporting Regulations, Art. 18 and 19. No roof plate will be supplied in this rally.

**Central** R

Aichi/Gifu 2019



A2 Front Door Panel (67cm×17cm)

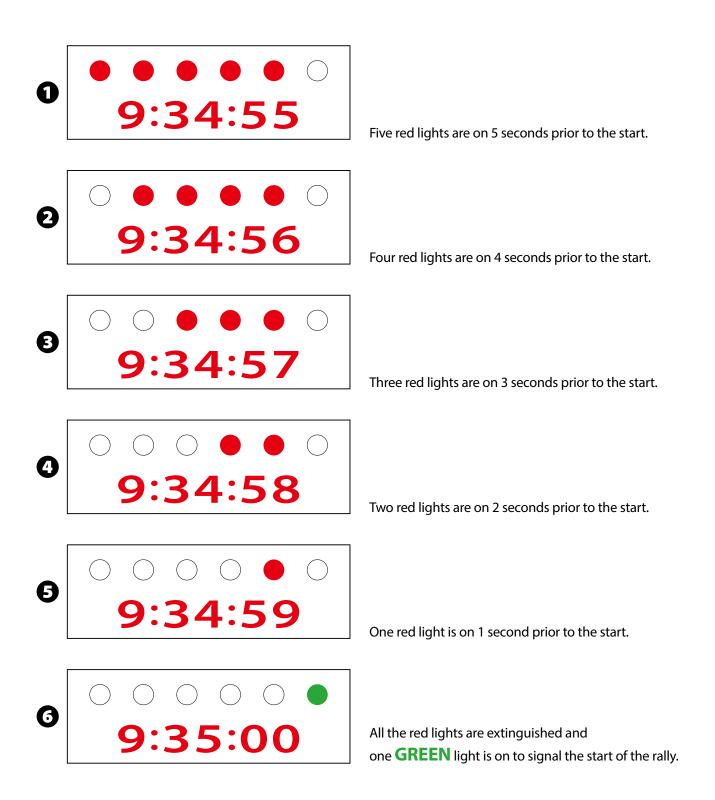
It must be affixed parallel to the window frame with the number placed to the front of the car. Allow 7-10 cm space between the bottom edge of the frame and the top edge of the panel.



Competitors are required to read and understand changes and modifications made to the FIA International Sporting Code, Appendix L, Chapter III "DRIVERS' EQUIPMENT".

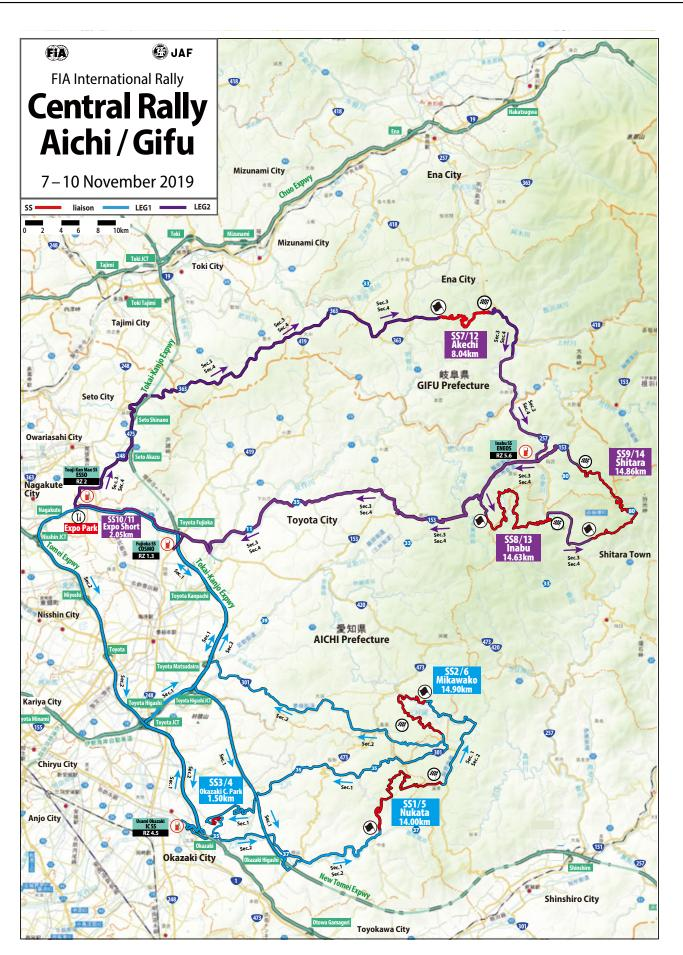
- 1 Helmets
  - 1.1 Recognised standard
  - 1.2 Frontal Head Restraint system (FHR)
  - 1.3 Conditions of use
  - 1.4 Modifications
  - 1.5 Maximum weight
  - 1.6 Decoration
- 2 Flame-resistant Clothing
- 3 Frontal Head Restraint System (FHR)
  - 3.1 Recognised standard
  - 3.2 Conditions of use
  - 3.3 Compatibility and permitted use of items approved to the FIA 8858-2002, 8858-2010, 8860-2004 and 8860-2010 standards.
- 4 Safety Belts





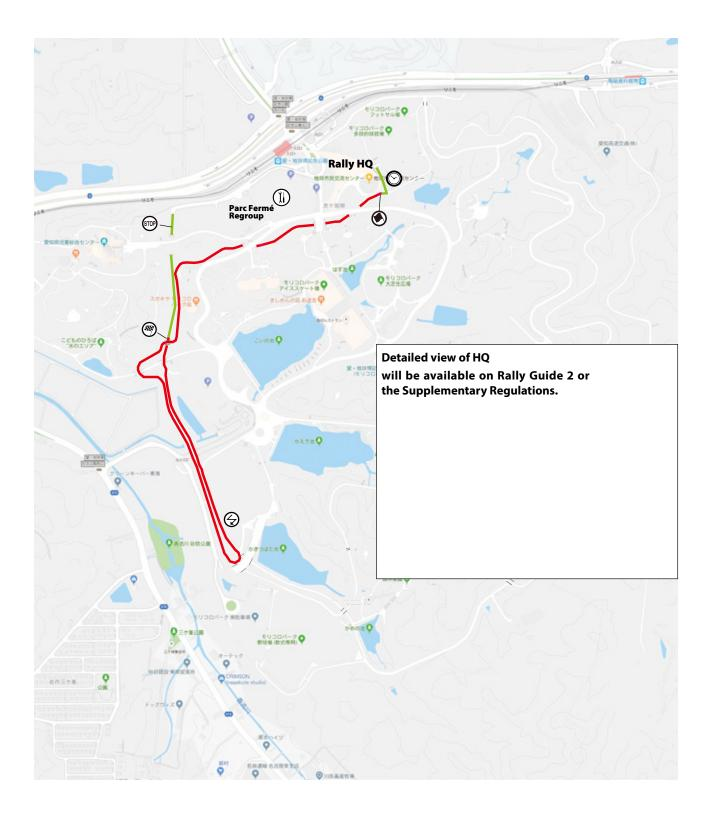
- In case a false start is detected,
   i.e. car passes the start line before the green light is given, the signals are **FLASHING**.
- In the event of the system failure, the start procedure will be performed manually by counting down on a 30-15-10-5-4-3-2-1 sec basis.
- Start signals in SS11 and 12 may differ from those above.







Central Rally Aichi/Gifu 2019





## **INDIVIDUAL ENTRY FORM**

CATEGORY International JSR National					
CLASS • International RC2	RC3       RC4       RC5       • JSR       4WD       2WD       • National       □class1       □class2       □class3       □class4       □class5				
		CAR No.			
	ENTRANT	DRIVER	CO-DRIVER		
Competitor Name (as on the competition licence)					
Your Name (as on the competition licence)					
Date of Birth (dd/mm/yyyy)					
Nationality (in which you obtained the competition licence)					
Postal Address					
Country and Postal/ZIP Code					
Passport Number					
Any Allergies (incl. medication)?					
Address above for Correspondence (please tick 1, 2 or 3)	□ 1	□ 2	3		
Telephone Number (business)					
Telephone Number (private)					
Mobile Phone Number					
Team Crew's (director or manager) Number Reachable During the Rally		* During the course of the rally,	Rally HQ will call this number when necessary.		
FAX Number					
E-mail Address					
Competition Licence Number					
Issuing ASN					
Driving Licence Number					
Country of Issue					

#### **DETAILS OF THE CAR**

Make		Registration Number	
Model		Engine (cc)	сс
Year of Manufacture		Chassis Number	
Group / Class	/	Engine Number (or Model)	
Homologation Number		Predominant Body Colour	
Country of Registration		Diametre of Restrictor (for turbocharger)	Φ

\* JSR cars must submit details of modifications on the car. Separate sheet in A4 format is acceptable.

Name of Sponsor(s)





### ENTRY FEES (tax not included)

Entry Category	Entry Fee	Closing Date	Choose One
SPACIAL RATE FOR EARLY REGISTRANTS	180,000JPY	Mon, 30 Sept 2019	
NORMAL RATE FOR OTHER THAN THOSE ABOVE	210,000JPY	Mon, 21 Oct 2019	

## SEEDING INFORMATION

The information below will serve as a reference to determine the starting order.

Driver Name	Car			Class / Group	/
Currenty FIA Priority	YES 🗌	NO	Previous FIA P	riority	Year
Currentry National Seeded	YES 🗌	NO	Previous Natio	nal Seeded	Year
Title of any Championship won					Year

### PAST ACHIEVEMENTS

	Year	Event	Car	Group	Overall Position	Class Position	No. of Finishers
a							
International							
ntern							
-							
a							
National							
Z							
Other							



# **DECLARATION OF INDEMNITY**

I have read the Supplementary Regulations issued for this event and agree to be bound by them and the rules and regulations of the FIA and the JAF applicable to this event.

I declare that I participate in this event at my own risk and agree that neither the FIA, nor the JAF, nor the Promoters, nor the Sponsors, nor the land owners or lessees, nor the Organisers of the event, nor their respective servants, officials, representatives or agents shall be under any liability for my death, or any bodily injury, loss or damage which may be sustained or incurred by me, as a result of participation or being present at the event.

## ACKNOWLEDGEMENT AND AGREEMENT

By my signature I declare that all the information contained on this Entry Form is correct and that I have acknowledged and agreed to the terms and conditions of the above indemnity and that I accept all the terms and conditions relating to my participation in this event.

ASN STAMP *	Signature of Entrant	Signature of Driver	Signature of Co-driver

\* Otherwise a letter from the entrant's ASN authorising and approving the entry. Compulsory for all foreign competitors.

Date (dd/mm/yy)

## Please send your entry form by e-mail or fax to:

Rally Japan Management Office (c/o SAN's Inc.) E-mail: entry@rally-japan.jp Fax: +81 (0)3 6897 4840

Closing Date for Entries: Monday 21 October at 21:00



#### **PROMOTIONAL INFORMATION**

Please complete the following to be used for promotional activities.

	DRIVER	CO-DRIVER
First (given) Name		
Surname		
Sex	🗌 M 🗌 F	🗌 M 🗌 F
Date of Birth (dd/mm/yyyy)		
Occupation		
Marital Status	🗌 Married 🗌 Single	🗌 Married 🗌 Single
Number of Children		
Hobbies		
Likes		
Dislikes		
Private Car		
First Rally (year, car and results)		
What Makes You to Compete in Rally?		
What Do You Go For in This Event (or this season)?		
Messages for Your Fans		

Please send electronic photos (45×35mm) in 300dpi or over of the driver & co-driver to <entry@rally-japan.jp> to appear on the official programme.

The organisers of Central Rally Aichi / Gifu 2019 would ask all the entrants to provide some promotional giveaways, such as team/driver merchandise/goods, as mementos of the event to be raffled during the Opening Ceremony taking place at the Expo Park on Friday 8 November.

At the raffle, we will announce the stuff has been offered through the courtesy of you. As such the merchandise/goods are highly coveted, it could be appealing to the guests at the Ceremony.

If you could kindly agree and cooperate in this, please bring the stuff with you at the Administrative Checks.



Please complete this form and submit along with the entry form before the closing date for entries.

TEAM		
Entrant Name		Competitor
Postal Address	TEL	
	FAX	
E-mail	Mobile	

I would like to participate in the Test Run taking place on Wed 6 Nov at the Ishino Circuit. If YES, please complete the Section <b>A</b> .	🗌 YES
I will be sharing equipment and/or service crew with other entrant. If YES, please complete the Section <b>B</b> .	🗌 YES
I would like to make special request(s) regarding the Service Area. If YES, please complete the Section <b>B</b> .	🗌 YES
I will be importing vehicle(s). If YES, please complete the Section <b>C</b> .	🗌 YES
I would like to make an order for additional goods/stuff. If YES, please complete the Section <b>D</b> .	🗌 YES
I will apply for rally insurance and/or other insurance(s). If YES, please complete the Section <b>D "Insurance"</b> .	🗌 YES

NOTE : ENTRY FEES MUST BE PAID BY BANK TRANSFER. NO CREDIT CARD/CHEQUES PAYMENT ACCEPTED.

# A TEST RUN

Date	Wednesday 6 November 10:00 – 15:00
Venue	Ishino Circuit (264 Tsuchihashi, Ishino-cho, Toyota City, Aichi)
Fee (plus tax)	30,000JPY per car (2 hours)

Desired Time Slot	☐ 10:00 − 12:00	☐ 13:00 - 15:00		
No. of Participants	🗌 1 car	2 cars	3 cars	4 cars





## **B** REQUESTS REGARDING SERVICE AREA

Each competitor will be allocated a 5×10m space, unless otherwise requested and approved.

B.1 Request for additional space. If you have a sea container or large service vehicle(s), please include the dimensions.

**Size Required** 

**B.2** I would like to have an adjacent service area to other competitor's area to share equipment and/or crew.

Name of the Crew(s)	
to share	

Additional goods/equipment to be used in the Service Park can be ordered by filling in Section D.

# **C** IMPORTING VEHICLES

Those wishing to import vehicle(s) must provide the details below. Please attach separate sheet(s) for the 3rd car and beyond.

	Car #1	Car #2
Make		
Model		
VIN Number		
Type of Vehicle		
Registration Number		
Engine Capacity		
Length		
Width		
Driver's Name		
Driver's D.O.B.		



# **D** PAYMENT DETAIL AND OTHER ORDERS (tax not included in each price below)

TEST RUN & SERVICE PARK	Start Date	Finish Date	Qty	Price (JPY)	Subtotal	Note
Entry Fee				210,000		
Entry Fee at Special Rate				180,000		
Test Run Participation				30,000		
Additional Service Space (5×10m)				30,000		
Additional Service Crew(s)				2,000		
Team Car Parking				2,000		
Hospitality Lounge Pass				7,000		
Tent for-hire (3×6m)				40,000		
Power Generator for-hire (2kVA 100V)				30,000		

## PRINTED MATERIAL

Road Book	7,000	
Official Programme	1,000	
Route Map	800	

## INSURANCE

Jibaiseki (compulsory third party insurance)		7,000	
Rally Insurance		25,000	
Personal Accident Insurance (valid for 1 week)		550	
		Grand Total	

#### PAYMENT

Entry fee and any other fees must be paid by wire transfer to the account below. No credit card or cheques accepted. Please make your payment immediately upon making your entry.

## Bank Details —

Name of the Bank	Resona Bank (0010)	
Branch	Shintoshin Banking Dept.	
Account No.	675-3492393	
SWIFT Code	DIWAJPJT	
City/Province	Shinjuku-ku, Tokyo	
Country	Japan	
Account Holder	SAN'S INC.	

Payments must be made in Japanese Yen. Any bank charges shall be borne by the sender.





## **ON-BOARD CAMERA APPLICATION**

EVENT				
Event Name	Year	Group	Class	Date (dd/mm)
Central Rally Aichi / Gifu 2019	2019			
Entrant		Driver/Co-driver		

I hereby apply for a permit to use on-board camera(s). I have read and understood the following terms and conditions.

\* I assume and agree that all rights of the on-board camera footage are reserved by the organiser.

\* I agree to present the footage immediately upon request from the organiser.

\* I agree to undergo a check in advance by the organiser whenever I make the footage available to the public on website or social media.

On-board Camera(s) to be Carried			
Manufacturer	Model	Qty	Type of Media (e.g. SD, flash memory or DVD)

#### PORPOSE OF USE OF THE ON-BOARD CAMERA FOOTAGE

1 The footage is for personal use only and I will not publish it on any website or social media.	🗌 YES	🗌 NO		
If you answered YES to the above, please leave				
② I will publish the footage on personal website and/or social media whose link is shown below:	T YES	□ NO		
③ I will publish the footage on the team's website and/or social media whose link is shown below:	YES	□ NO		
I will provide/transfer the footage to third party. Destination(s) and purpose of use are shown below:	☐ YES	□ NO		

\* Provision/transfer of the footage to the third party requires a separate application made by the third party himself.

▼ For official use only						
Date of Acceptance by the Secretariat	Media Officer's Approval	Chief Scrutineer's Approval				